

Forward Looking Statements

SAFE HARBOR STATEMENT

This presentation contains forward-looking statements made pursuant to the safe harbor provisions of the Private Securities Litigation Reform Act of 1995. Words and expressions reflecting optimism, satisfaction or disappointment with current prospects, as well as words such as "believe," "hopes," "intends," "estimates," "expects," "projects," "plans," "look forward to," "anticipates" and variations thereof, identify forward-looking statements, but their absence does not mean that a statement is not forward-looking. These forward-looking statements are not guarantees of performance and actual results could differ materially from those contained in such statements. These forward-looking statements are based on our current expectations and beliefs concerning future events affecting us and involve known and unknown risks and uncertainties that may cause our actual results or outcomes to be materially different from those anticipated and discussed herein. These risks and uncertainties are discussed in greater detail in our Annual Report on Form 10-K and Quarterly Report on Form 10-Q under the caption "Risk Factors" and in other documents filed by us from time to time with the Securities and Exchange Commission. We caution you not to place undue reliance on the forward-looking statements contained in this presentation. All forward-looking statements are based on information currently available to us as of today, and we undertake no obligation to revise or update these forward-looking statements to reflect events or circumstances after the date of this document, except as required by law.

HEALTH CLAIMS DISCLAIMER

Statements made in this presentation and appendices have not been evaluated by the Food and Drug Administration. LifeVantage products are not intended to treat, cure, prevent or mitigate any disease. The statements in this presentation are for investors' educational purposes only.

LifeVantage Fact Sheet

NASDAQ Ticker	LFVN
Shares outstanding ¹	12.5 million
Market Capitalization ¹	\$121.9 million
Average Daily Volume ¹	98,101
Cash at June 30, 2024	\$16.9 million
Debt at June 30, 2024	Debt free

Share price ¹	\$9.77
Float ¹	9.9 million
Enterprise Value ¹	\$105.0 million
Fiscal 2024 Revenue	\$200.2 million
Fiscal 2024 Adjusted EBITDA ²	\$17.0 million
Fiscal 2024 Adjusted EPS ²	\$0.59

⁽¹⁾ As of September 6, 2024.

⁽²⁾ A reconciliation of non-GAAP measures is included in the appendix to this presentation. Fiscal year ends June 30.

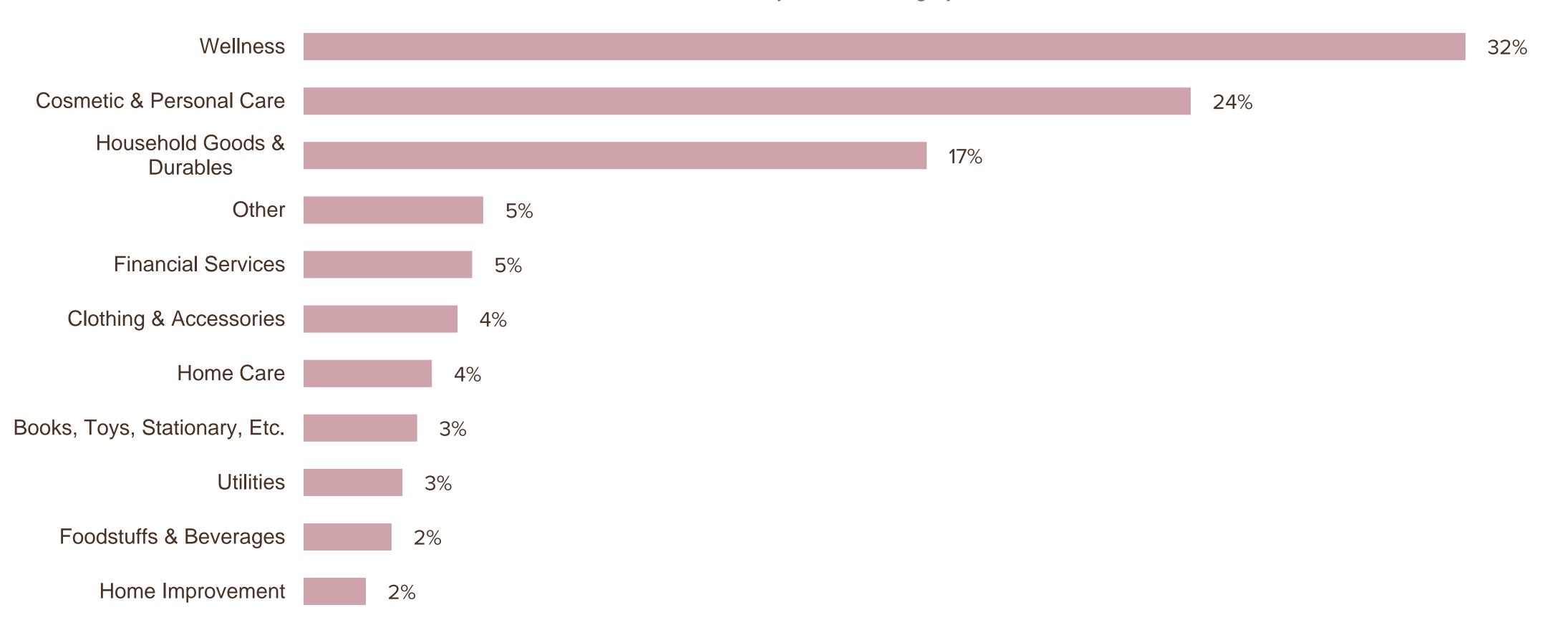
LifeVantage At a Glance

- Pioneer in Activation with formulas using nutrigenomics to crack the human aging code
- Patented and scientifically validated Activation supplements and skin care products
- Over 125,000 active accounts across 20 markets worldwide, including an active independent consultant sales force of 49,000
- Approximately 70% of total revenues are on monthly subscription
- Highly variable cost structure with minimal capital requirements
- Pristine balance sheet with large and reliable free cash flows
- Fiscal 2024 sales of \$200 million, adjusted EBITDA of \$17 million
- Enterprise value of approximately \$100 million
- Returned \$23 million of capital to shareholders over the past 3 fiscal years

We Address Key Categories

OUR PRODUCTS ADDRESS THE TWO LARGEST CATEGORIES OF DIRECT SELLING GLOBALLY

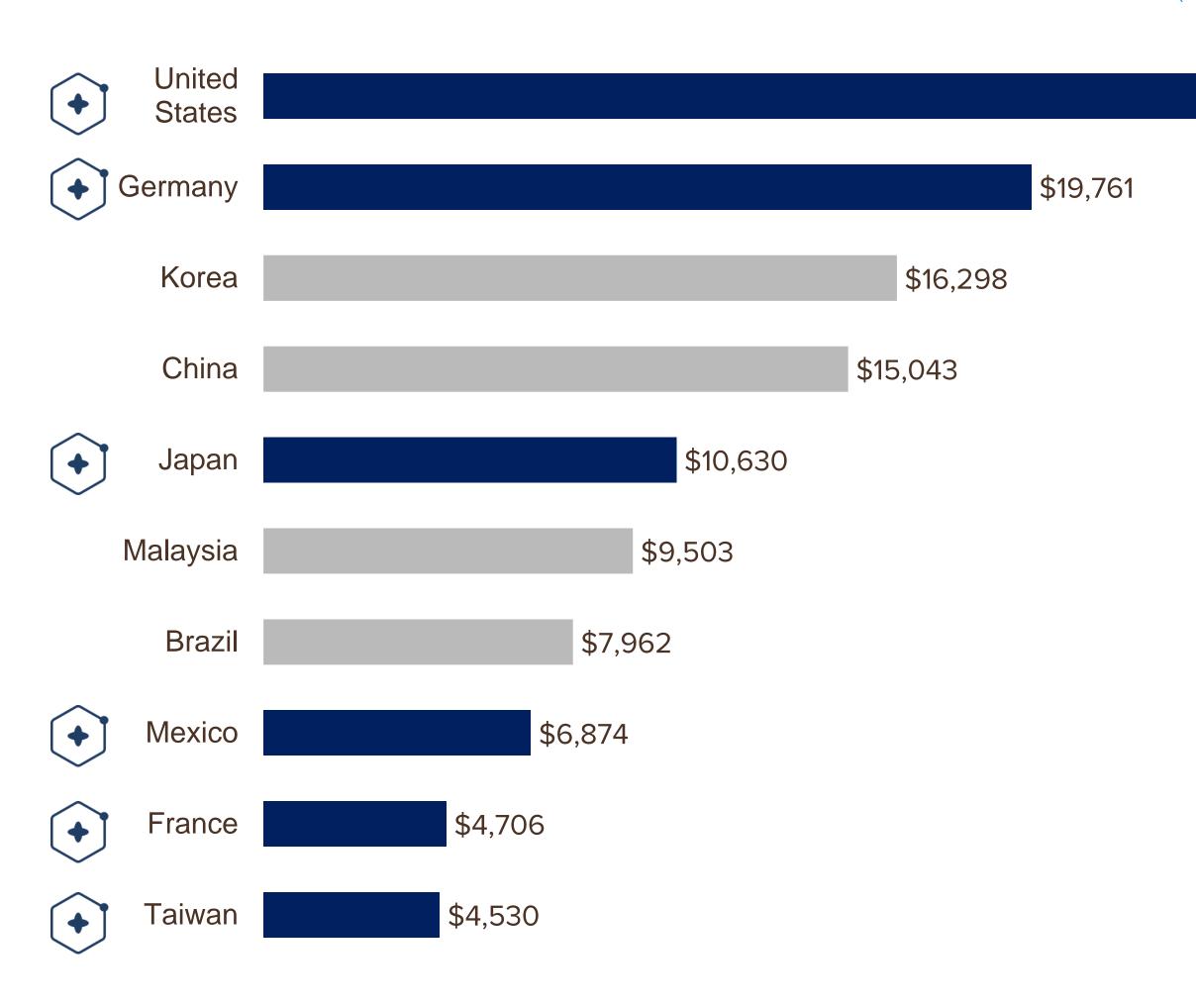
Global Sales by Product Category





Addressing Global Markets

TOP 10 DIRECT SELLING MARKETS GLOBALLY (USD MILLIONS)



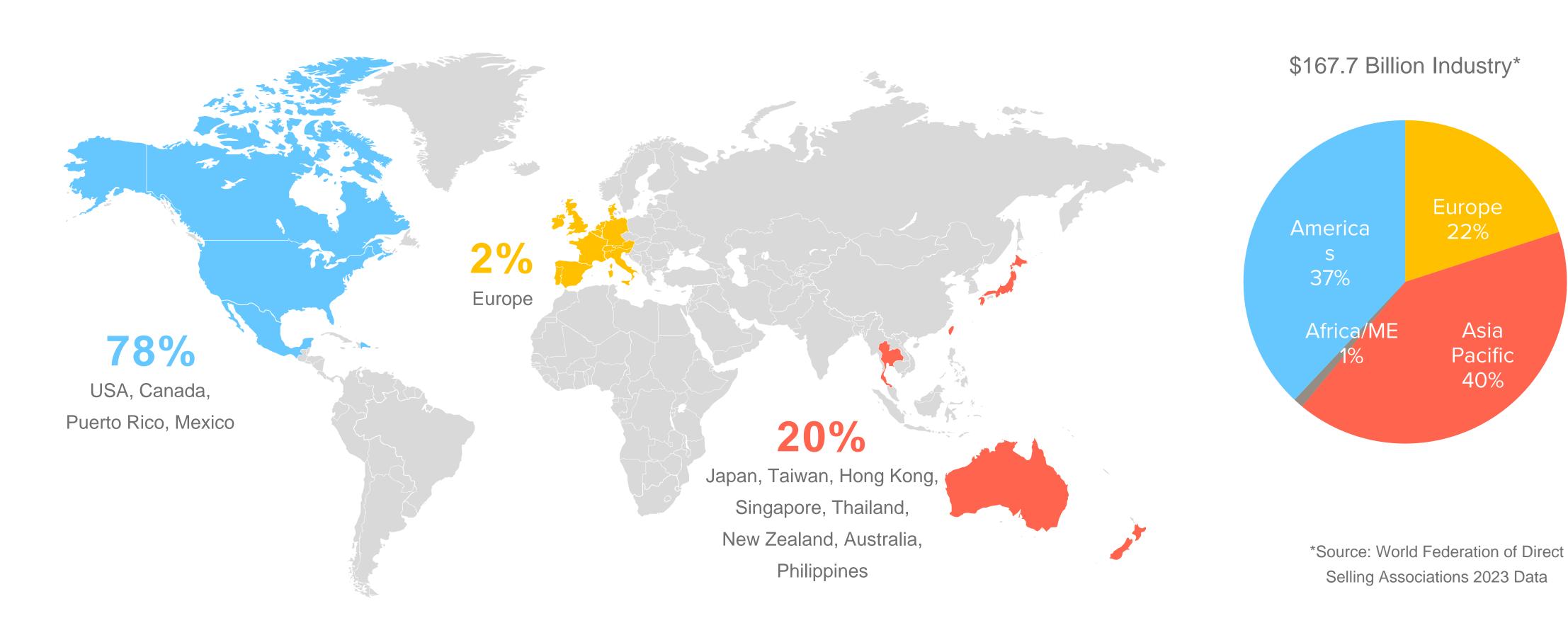
LifeVantage operates in 6 of the 10 largest direct selling markets globally.

\$36,660



Activation Around the Globe

LIFEVANTAGE PERCENTAGE OF SALES BY AREA



Note: Company revenue as of the quarter ended 6/30/2024



22%

Asia

Pacific

40%

The Activation Company

ACTIVATING WELLNESS AROUND THE WORLD

We inspire the remarkable through wellness products and entrepreneurial programs that help people feel better and fuel their purpose.

- We ACTIVATE a healthy body—inside and out—with products that go beyond typical supplements or skincare to transform health by using industry-leading science.
- We ACTIVATE financial, social, and community wellness through direct selling to help a global network of independent Consultants earn extra income in a way that fits their life.

8









Transformation through the Power of Activation

As the years go by, the toll of time, the environment, and daily choices add up. Most turn to supplements to fill the voids left by modern life. But the truth is, supplements meet basic needs but often fall short when it comes to restoring true cellular health. Activation takes supplementation a step further, using unique, science-based formulas that unlock your genes and the health coded within to restore optimal cellular function. This better approach to wellness works with your biology, empowering your body to make the things you need for better health. With Activation you #takeittomakeit.

TAKE IT

Protandim® Nrf2

MAKE IT

Antioxidants

Oxidative stress is a key contributor to the signs of aging, and Protandim Nrf2 Synergizer is the only supplement shown to reduce oxidative stress by 40% in just 30 days. Support your body's own production of powerful antioxidants to fight the signs of aging. **Did you know your own antioxidants are more than 1,000,000X more powerful than any supplement you can take?** *

PATENTED

Several U.S.
and international
patents, including
"Compositions
And Methods
For Alleviating
Inflammation

In A Mammal"

SCIENCE BACKED

Studies conducted at the following institutions:

- Ohio State University
- Louisiana State University
- University of Colorado Denver
- Virginia Commonwealth University
- Colorado State University
- Texas Tech University
- Auburn University

PEER-REVIEWED PUBLISHED RESEARCH

- Free Radical Biology& Medicine
- Enzyme Research
- Circulation
- American Journal of Physiology—
 Lung Cellular and Molecular
 Physiology





TAKE IT

Healthy Glow Essentials

MAKE IT

Antioxidants, Collagen

Life is hard on your body. You need a**ntioxidants** to fight stress, stay balanced and recover. You need c**ollagen** support because it's crucial and your body stops making enough in your early 20's.

Do nothing and let life and aging process take things downhill, or you can take Healthy Glow to stop the downhill trend and set yourself up for an inside out transformation.*





INVESTOR PRESENTATION

TAKE IT

New GLP-1 System

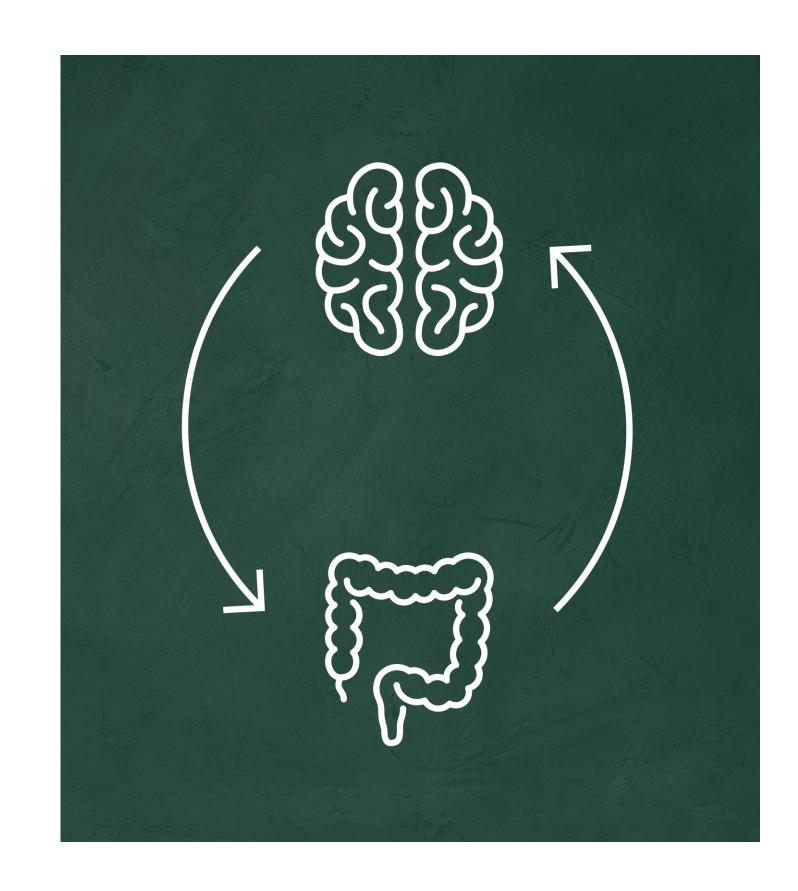
MAKE IT

GLP-1

In October 2024, LifeVantage will be activating production of another thing your body needs for health – GLP-1.

What is GLP-1?

- GLP-1 is a hormone produced naturally in the lower GI tract
- GLP-1 regulates appetite and blood sugar levels, while slowing down the rate at which food leaves the stomach
- GLP-1 communicates with the brain along the brain-gut axis to promote feelings of fullness or satiety, among other important health benefits
- When GLP-1 is at ideal levels in your body, we are less likely to overeat or succumb to cravings
- However, genetics, poor diet, and a sedentary lifestyle can lead to low GLP-1 levels in the body
- GLP-1 production also naturally slows down as we age, making it more difficult to lose or maintain a healthy weight among other important benefits



Understanding the Market

GLP-1 MARKET OVERVIEW

In recent years, drugs including those classified as semiglutides and tirzepatides, have not only changed the approach to diabetes treatments, but obesity and weight management as well. This broad class of drugs work by mimicking hormones that stimulate the release of insulin to increase feelings of fullness and reduce appetite.

- The GLP-1 drug market was valued at USD 19.2 B in 2023.
- The industry is projected to grow from USD 23.2 B in 2024 to USD 88.2 B by 2032, a compound annual growth rate (CAGR) of 21.00%.
- The development of next-generation therapies, increasing prevalence of diabetes and preference for non-insulin therapies are primary drivers for propelling the market growth.

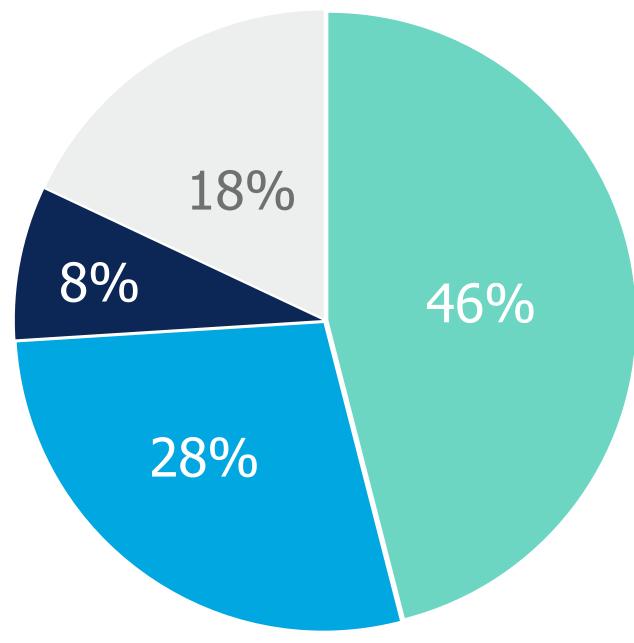
13

WEIGHT MANAGEMENT IN THE US

Interest in GLP-1 is fueled by a market looking for solutions with 82% of adults currently managing weight.

The number of US adults (18+) in 2021 = ~260.9 M

- 120 M trying to lose weight
- 73.1 M trying to maintain weight
- 20.8 M trying to gain weight



- I am currently trying to lose weight
- I am currently trying to maintain my weight
- I am currently trying to gain weight
- Not currently managing weight

A Natural Approach

LifeVantage's new GLP-1 System, launching in the US October 2024, targets a demographic looking for a natural approach to GLP-1 health benefits. Staying true to the Activation differentiation, this innovative, two-product solution is clinically shown to increase GLP-1 production naturally with a powerful blend of nutrients. This approach works with your body instead of against it, aiming to balance levels of naturally occurring GLP-1.

GLP-1 System Benefits

- Supports sustainable weight loss and wellness for results you can see and feel^{†*}
- Helps balance hunger hormones to increase satiety via gut-brain axis, so you feel fuller, longer*
- Quiets food noise to cut down cravings and reduce the desire to snack*
- Helps maintain blood sugar levels already within a normal range*



† Results may vary. This product should be used in conjunction with a healthy diet and regular exercise. Consult with a healthcare provider before starting any weight loss program.



Stacks + Subscriptions for Health Synergies — Inside and Out

We offer several product stacks designed for Subscription. Each provides a unique health solution by delivering activation synergies when the products are used together. Consumers save on products and see and feel even more benefits while Consultants earn more from higher overall consumer spending.

Subscriptions are a proven business strategy to encourage consumers to stay longer and spend more. Recurring Subscription orders account for 70% of monthly revenue.





Modernized Compensation Plan Attracts Independent Business Owners

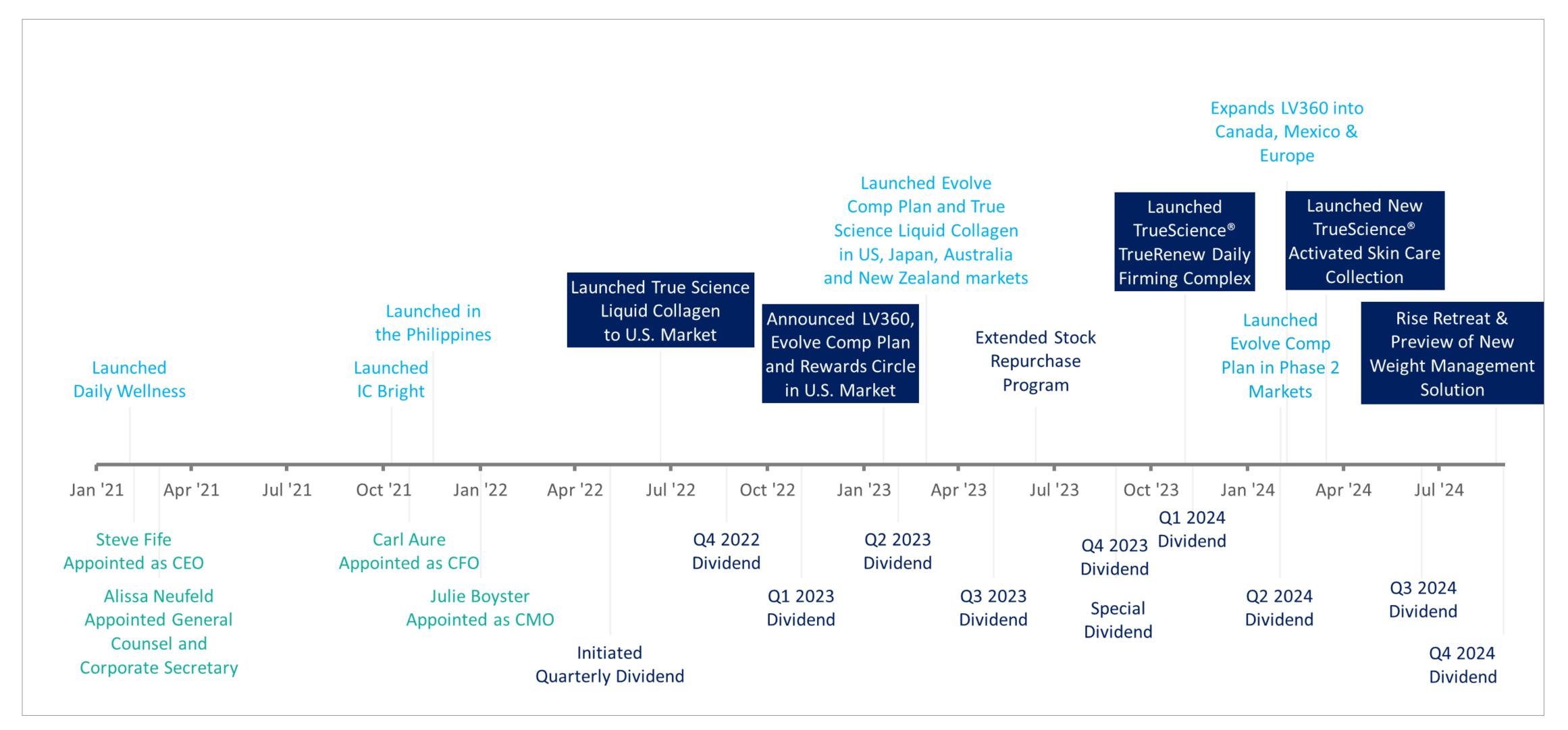
Our new **Evolve Compensation Plan** helps Consultants activate financial wellness and evolve possibilities in their lives. They can choose to earn supplemental income solely through Customer sales or also by building a team of Consultants. And their Consultant Path clearly progresses through 3 stages: **Share, Build & Grow, and Lead**. A LifeVantage business is flexible, allows people to make a positive difference in the lives of others by sharing products they love, and creates opportunities for growth—personally and professionally.





Significant Progress with Key Strategic Initiatives

LEADERSHIP / PRODUCT & PLATFORM DEVELOPMENT / CAPITAL ALLOCATION





LV360 Growth Strategy

DRIVING FUTURE MOMENTUM WITH ENHANCEMENTS
TO EVERY ASPECT OF OUR BUSINESS

We are laser-focused on increasing active monthly purchasers, enrolling new business builders and Customers, and retaining them longer. The key is ensuring every piece of our business fits together to create an excellent experience for everyone.

GUIDING VALUES

- Attract through wellness innovation
- Engage through connections and trust
- Empower each other to achieve the remarkable
- Delight with every experience





#1 Product

Attract and retain new consumers with exciting products that fit current industry trends, meet a true health need, and are socially shareable. Our activators are scientifically shown to be nutrigenomically active, and every product is designed with high-quality ingredients proven to provide demonstrable benefits.

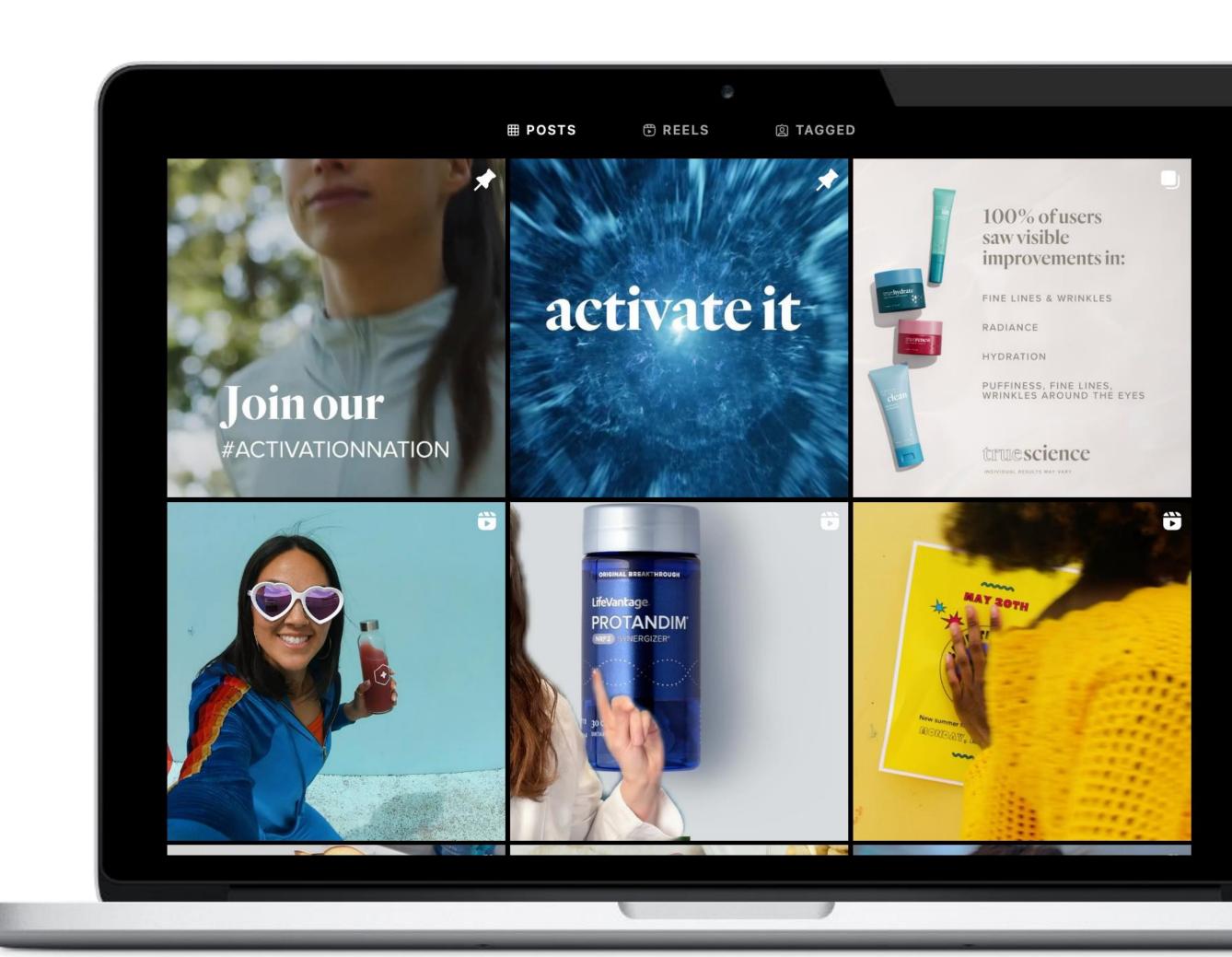
- New GLP-1 System coming to the US market October 2024 and launching internationally in 2025.
- TrueScience® recently leveled up with the latest in skin science for more visible benefits. The Activated Skin Care Collection is a simple and effective 4-step skin care regimen: TrueClean Refining Cleanser to cleanse and exfoliate; TrueRenew Daily Firming Complex for a cleaner, kinder retinol alternative; TrueLift Illuminating Eye Cream for 360° eyearea benefits; and TrueHydrate Brightening Moisturizer to deliver hydration and anti-aging benefits.
- TrueScience TrueProtect Daily Mineral Sunstick is a reef-friendly mineral sunscreen with broad-spectrum SPF 30 protection against future sun damage while addressing visible signs of sun damage.



#2 Social

Inspire a growing, engaged social community that encourages wellness enthusiasts to feel better, fuel their purpose, and celebrate what it means to live activated. LifeVantage shares performance-driven digital content that creates conversations and attracts and delights consumers with the right message at the right time.

- Engaged our community by educating them about the science behind our products and motivating them with our LifeVantage mission and the benefits of being a consultant.
- Created shareable video content to attract new customers, increase enrollers, and turn them into raving fans.
- Fostered a sense of active engagement by resharing social stories and maintaining Consultant Facebook groups.
- Equipped our field with knowledge and training through weekly Momentum Lives every Tuesday.



#3 Compensation

Modernized Evolve Compensation Plan helps new Consultants earn faster, rewards them for any way they want to work, and gives them the flexibility to earn only on sales to Customers or also through building a team of Consultants.

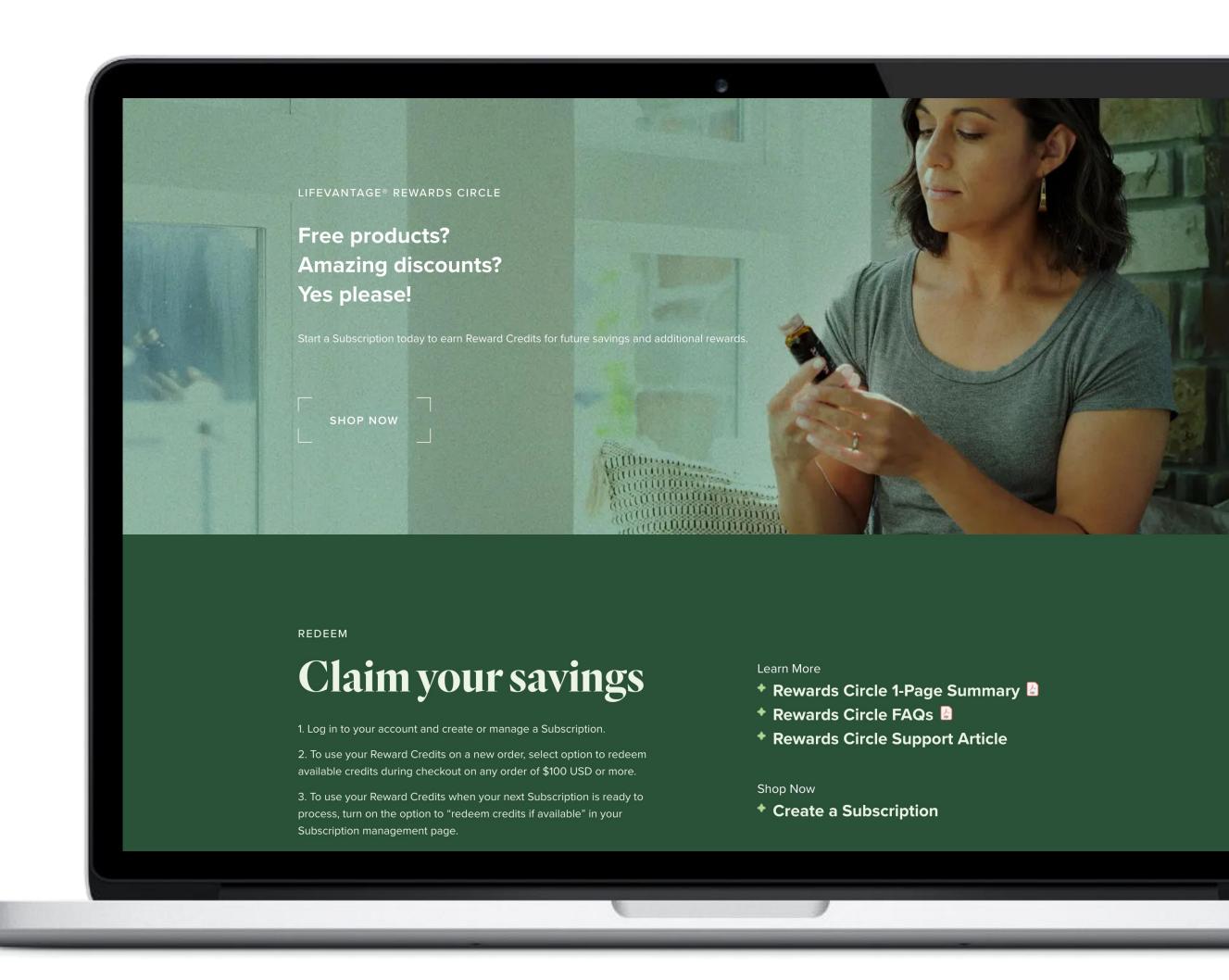
- Fully redesigned Evolve Compensation Plan and product pricing structure supports profitability for the Company and the Consultants.
- Evolve drives the right business-building behaviors at each stage of the Consultant Path, progressing through Share, Build & Grow, then Lead to create long-term product sales and leadership development. You #EvolveAndEarn.
- Rewards Circle loyalty program supports Consultants' ability to retain Customers longer.
- Business incentives, including Rise ERA, create excitement and engagement.



#4 Consumer Experience

Build trust, create positive experiences, and provide compelling motivators for placing repeat orders.

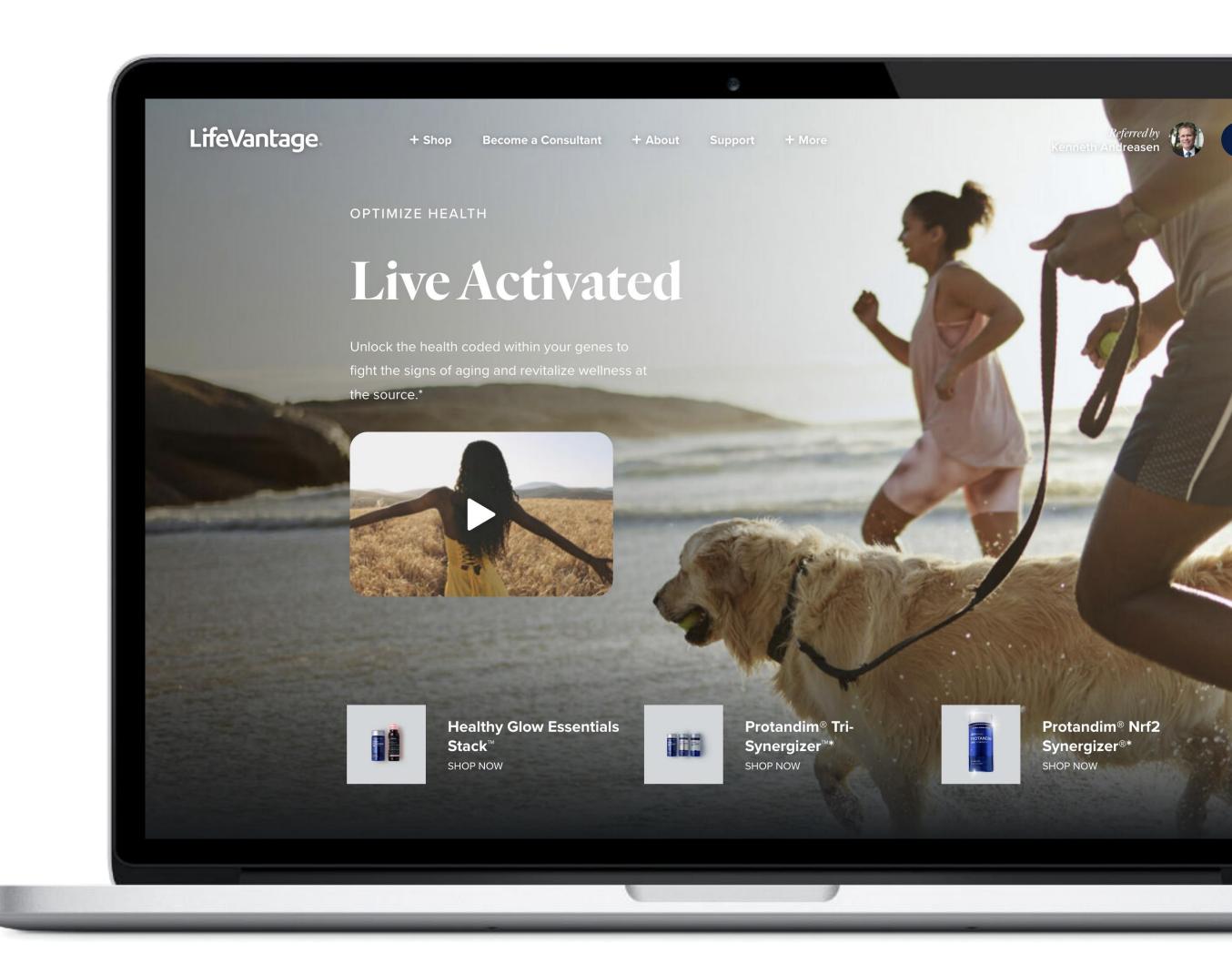
- Created LifeVantage® Rewards Circle loyalty program in which Customers can earn credits to use for future orders when they order products on Subscription.
 Consultants also receive shareable Discount Codes when their personal Subscription is sent.
- Offered tailored promotions to active Subscribers.
- Started an automated welcome series of emails for Customers to encourage repeat orders through education and special offers for additional purchases.



#5 Digital

Create a connected, digital-first culture to enhance customer relationships and support the Consultant experience.

- Improved website experience and Shop by Solution functionality.
- Streamlined subscription and order management.
- Enhanced global LifeVantage App to help Consultants build their business with shareable coupons and sample tracking.



*6 Activation Nation Community

Grow the community of those positively impacted by LifeVantage through building our Activation Nation and by leaving a legacy of a better world for all.

- Increased number of events to 4 times per year 2 virtual and 2 in-person—to help keep Consultants active and engaged.
- Introduced comprehensive Evolve Perks program to motivate and recognize Consultant success at all ranks.
- Continued work toward meeting established goals for environmental, social, and governance priorities.
- Supported LifeVantage Legacy through service projects at events, employee community service hours, and by ongoing donations for those in need.



Financial Overview



Business Model

LIFEVANTAGE

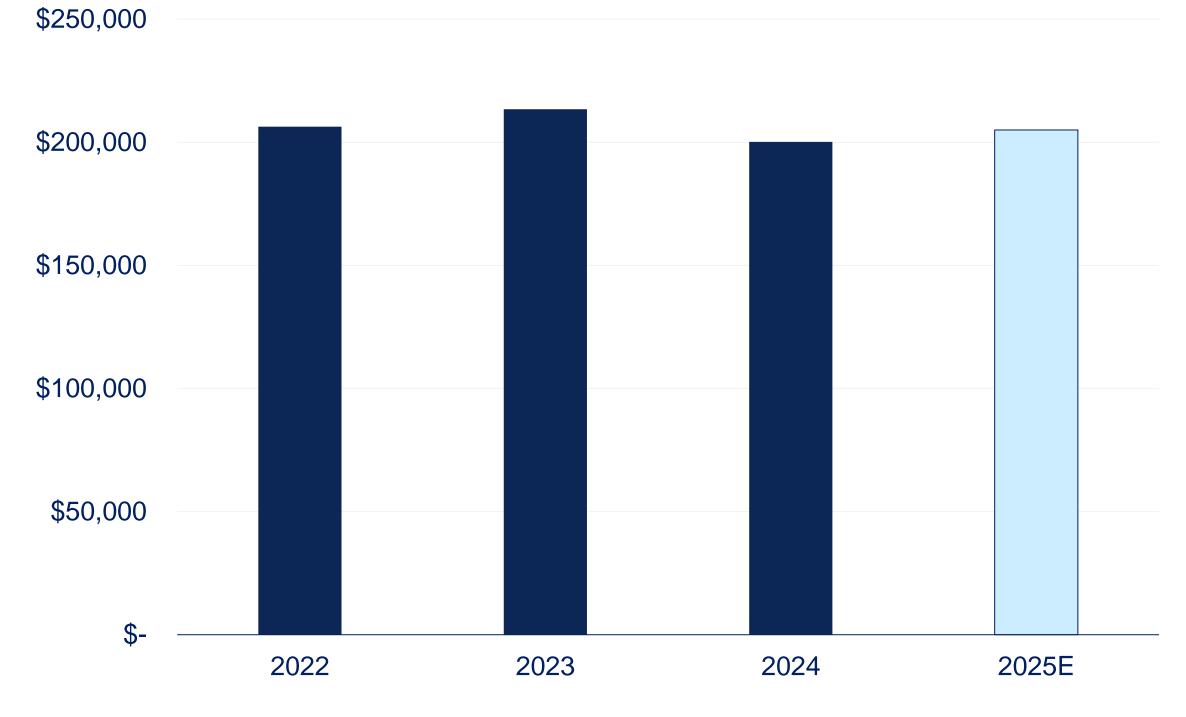
(as % of revenue)	FY 2021	FY 2022	FY 2023	FY 2024	Long-term Target
Gross Margin	82.7%	81.5%	79.7%	79.3%	80.0%
Commissions and Incentives	47.0%	47.1%	44.4%	42.9%	43.0%
SG&A*	26.9%	30.7%	32.9%	31.3%	28.0%
Operating Margin*	8.7%	3.7%	2.4%	5.0%	9.0%
Adjusted EBITDA Margin*	11.3%	6.2%	5.5%	8.5%	12.0%

^{*}A reconciliation of non-GAAP items, including Adjusted EBITDA, Adjusted Net Income and Adjusted Earnings per Diluted Share, is included in the appendix of this presentation.



Revenues

Revenue (USD in thousands)

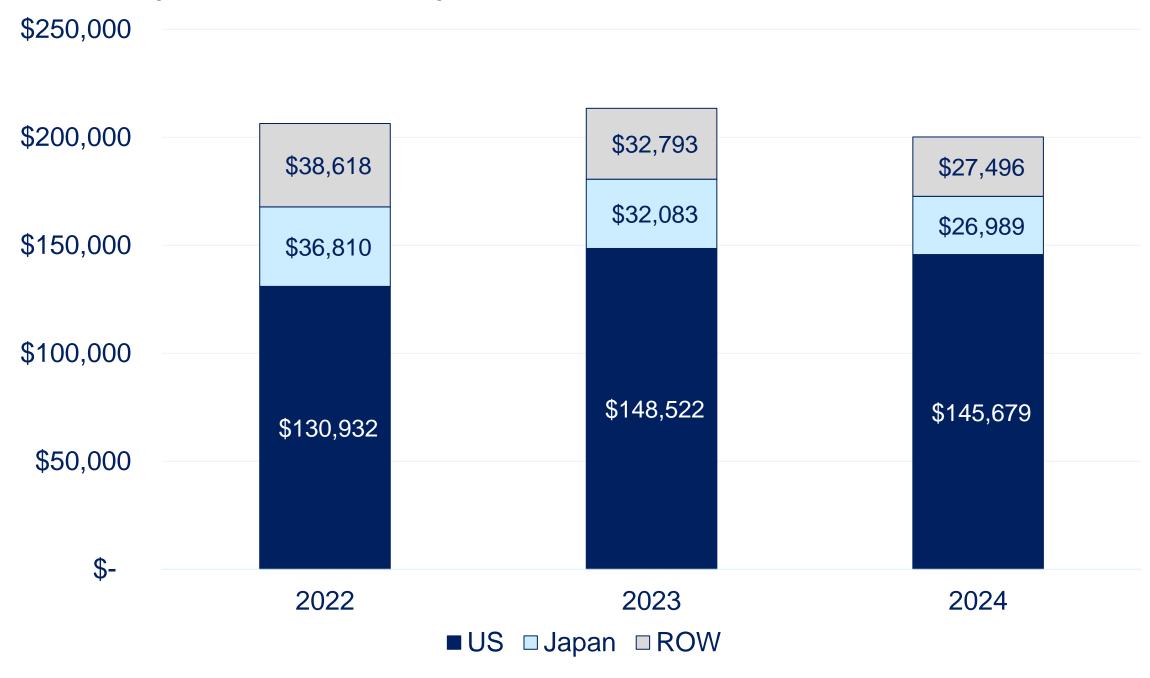


 FY24 estimated revenue of \$205 million is the midpoint of \$200–\$210 million guidance range, an increase of 2.4% vs. FY24



Revenues by Geography

Revenue (USD in thousands)



- Currently selling products in 20 countries
- USA largest market at 73% in FY24
- Japan next largest at 13% in FY24
- Approximately \$10MM of negative impact from currency exchange rate fluctuations in foreign markets from FY22 to FY24



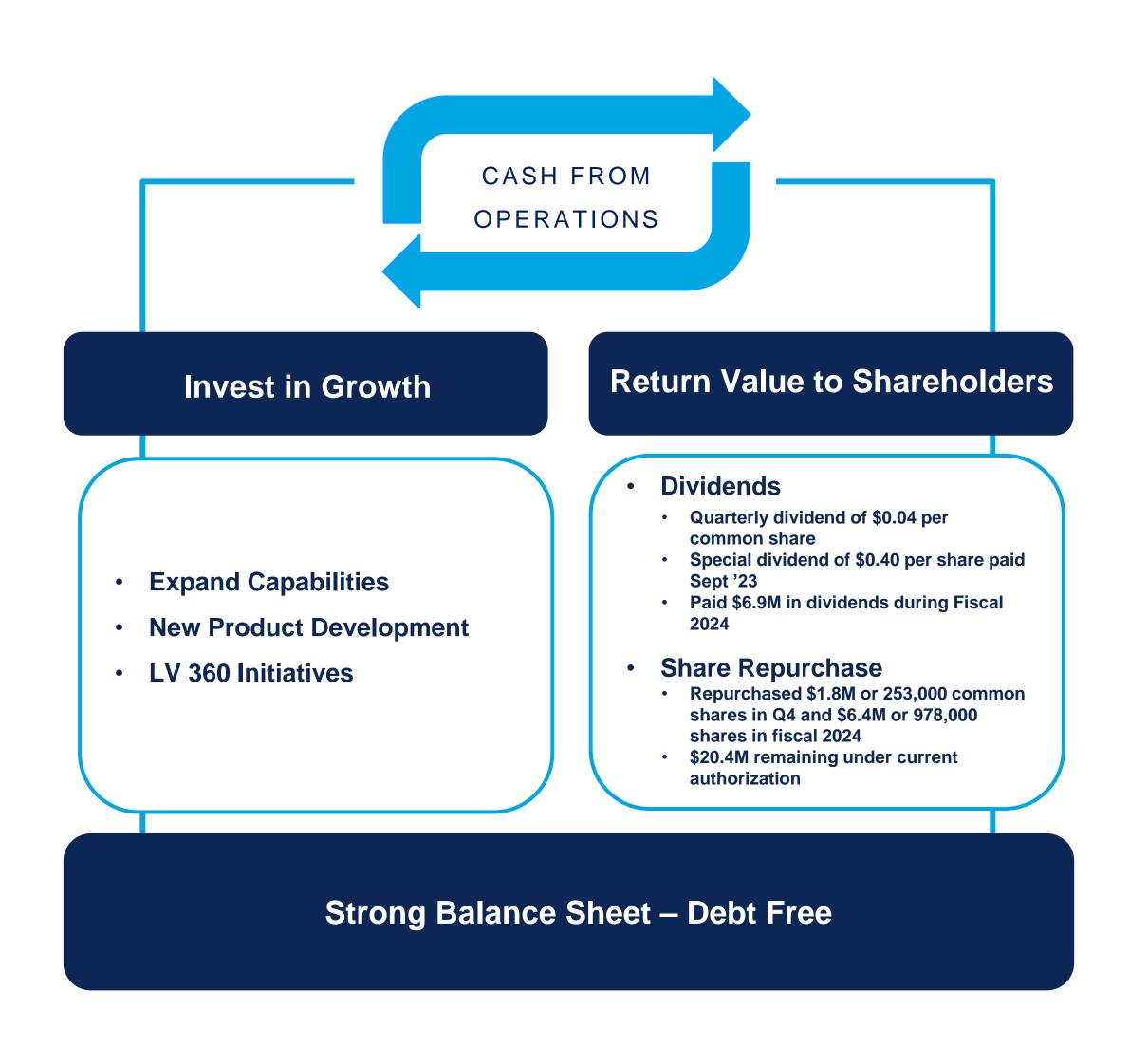
Strong Balance Sheet

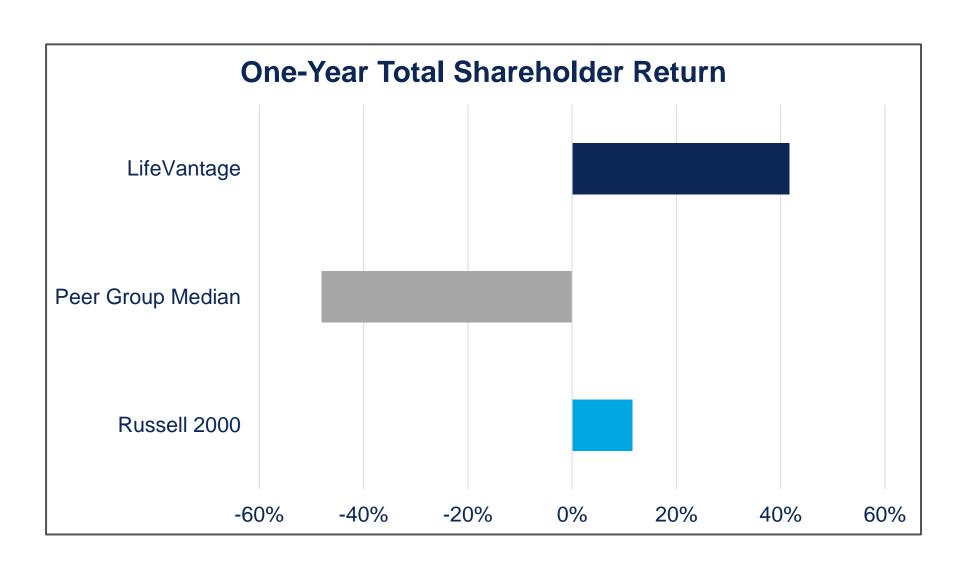
(USD in thousands)	Ju	ne 30, 2024	Ju	ne 30, 2023
Cash and Cash Equivalents	\$	16,886	\$	21,605
Inventory		15,055		16,073
Total Current Assets		37,646		44,284
Total Assets	\$	60,299	\$	66,123
Total Current Liabilities		22,309		19,609
Total Liabilities	\$	34,308	\$	31,474
Total Stockholders Equity		25,991		34,649
Total Liabilities and Stockholders Equity	\$	60,299	\$	66,123

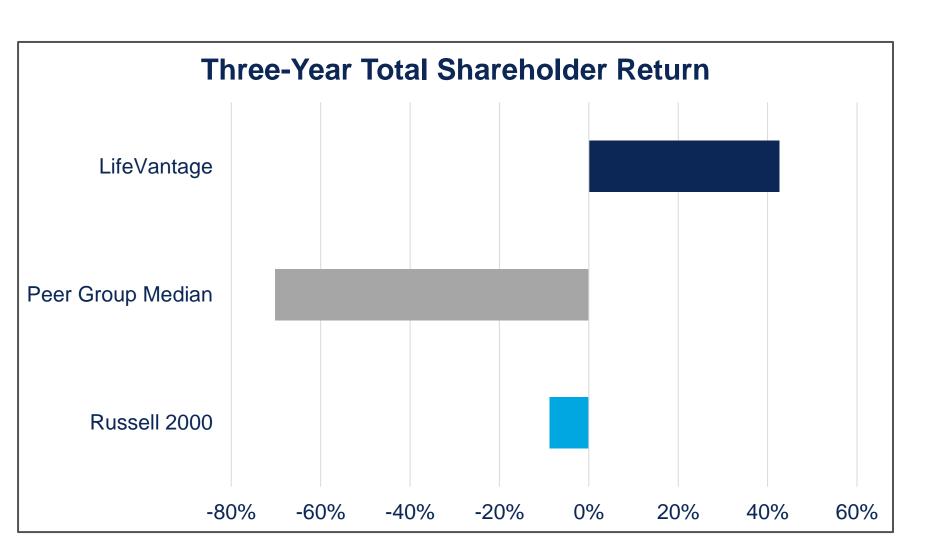
- Debt Free
- \$15.3MM in working capital at 6/30/24
- Clean Equity one class of common shares outstanding
- \$5MM Revolving line of credit available
- \$75MM Shelf Registration in place



Robust Capital Allocation Priorities









Fiscal 2024 Capital Allocation Summary

- Cash Flow From Operations: \$12.2MM
 - Capital Expenditures: \$2.2M
 - Free Cash Flow: \$10.0MM
 - 339% of Net Income Converted to Free Cash Flow in Fiscal 2024
 - 235% of Net Income Converted to Free Cash Flow over prior 3 Fiscal Years
- Cash Returned to Shareholders
 - Dividends Paid: \$6.9MM, including \$5.1MM Special Dividend
 - Shares Repurchased: \$6.4MM
- Cash Balances Reduced from \$21MM to \$17MM during FY24
 - \$1.30 per share of Cash Remains on the Balance Sheet
 - Company Continues to be Debt Free

Summary

LIFEVANTAGE

- Well-positioned with on-trend, scientific products in a growing, global sales channel
- Continuous focus on product innovation, international market expansion, and positive experiences
- Subscription-based business model with strong cash flow and high incremental margins
- Modern business model allows Consultants multiple paths to income by rewarding them for selling to Consultants who also want to start a business AND to Customers who prefer to only purchase products.



Appendix



Recent Operating Results Comparison

LIFEVANTAGE

CONDENSED CONSOLIDATED STATEMENTS OF OPERATIONS

(Unaudited)	Most Recent Quarter		Most Recent Quarter P		Most Recent Quarter Prior		·		Year Period	Year over Year Change		us Sequential Quarter	Sequential Change
(In thousands, except per share data)	Q4 of	Q4 of Fiscal 2024		Fiscal 2023	%	Q3 of	Fiscal 2024	%					
Revenue, net	\$	48,931	\$	54,221	(9.8%)	\$	48,245	1.4%					
Cost of sales		10,022		11,069			10,172						
Gross profit		38,909		43,152	(9.8%)		38,073	2.2%					
Commissions and incentives		21,979		23,502			19,717						
Selling, general and administrative		14,020		17,047			16,425						
Total operating expenses		35,999		40,549			36,139						
Operating income		2,910		2,603	11.8%		1,934	50.5%					
Interest income, net		78		107			76						
Other income, net		(277)		(154)			(89)						
Total other expense, net		(199)		(47)			(13)						
Income before income taxes		2,711		2,556			1,921						
Income tax expense		(1,406)		(590)			(262)						
Net income		1,305		1,966	(33.6%)		1,659	21.3%					
EPS (Net income per share, basic)	\$	0.11	\$	0.16	(31.3%)	\$	0.13	15.4%					
EPS (Net income per share, diluted)	\$	0.10	\$	0.15	(33.3%)	\$	0.13	23.1%					
Weighted-average shares outstanding:													
Weighted average shares, basic		12,256		12,615			12,424						
Weighted average shares, diluted		12,867		12,770			12,986						
Non-GAAP Items		4 00 -		4.046	(0.00()		5.0	(F. 40()					
Adjusted EBITDA*		4,805		4,818	(0.3%)		5,077	(5.4%)					
Adjusted Net income *		1,797		2,155	(16.6%)		2,777	(35.3%)					
Adjusted EPS (Net income per share, diluted)*	\$	0.14	\$	0.17	(17.6%)	\$	0.21	(33.3%)					



^{*}A reconciliation of non-GAAP items, including Adjusted EBITDA, Adjusted Net Income and Adjusted Earnings per Diluted Share, is included in the appendix of this presentation.

Historical Income Statements

LIFEVANTAGE

CONDENSED CONSOLIDATED STATEMENTS OF OPERATIONS

(Unaudited)

Fiscal Year ended June 30,

(In thousands, except per share data)		2022		2022 2023		2023	2024	
Revenue, net Cost of sales Gross profit	\$	206,360 38,097 168,263	\$	213,398 43,387 170,011	\$	200,164 41,440 158,724		
Commissions and incentives Selling, general and administrative Total operating expenses Operating income		97,263 63,425 160,688 7,575		94,687 71,065 165,752 4,259		85,920 68,472 154,392 4,332		
Interest income (expense), net Other expense, net Impairment of investment Total other income (expense), net Income before income taxes Income tax expense Net income		(10) (669) (2,205) (2,884) 4,691 (1,571) 3,120		198 (458) — (260) 3,999 (1,459) 2,540		430 (412) — 18 4,350 (1,413) 2,937		
EPS (Net income per share, basic) EPS income (Net per share, diluted)	\$ \$	0.24 0.24	\$ \$	0.20 0.20	\$ \$	0.24 0.23		
Weighted-average shares outstanding: Weighted average shares, basic Weighted average shares, diluted		12,886 13,069		12,557 12,567		12,458 12,986		
Non-GAAP Items Adjusted EBITDA* Adjusted Net income * Adjusted EPS (Net income per share, diluted)*	\$	12,832 5,303 0.41	\$	11,721 3,055 0.24	\$	16,962 7,614 0.59		

^{*}A reconciliation of non-GAAP items, including Adjusted EBITDA, Adjusted Net Income and Adjusted Earnings per Diluted Share, is included in the appendix of this presentation.



Historical Balance Sheet and Cash Flows

LIFEVANTAGE

SUMMARIZED BALANCE SHEET AND CASH FLOW METRICS

As	of		un	Δ	30	
HO	UI.	J	ui		JU	

(Unaudited, in thousands, except per share data)	2022 2023		2024		
Cash and Cash Equivalents	\$ 20,190	\$	21,605	\$	16,886
Current Portion of Long-term Debt, net	-		-		-
Net Cash (Cash and equivalents less total Debt)	20,190		21,605		16,886
Net Cash per share, diluted	\$ 1.54	\$	1.72	\$	1.30
Total Assets	70,706		66,123		60,299
Total Stockholders' Equity	31,516		34,649		25,991
Book Value per share, diluted	\$ 2.41	\$	2.76	\$	2.00

Fiscal Year ended June 30,

(Unaudited, in thousands, except per share data)		2022		2023		2024
Net Cash Provided by Operating Activities Capital Expenditures	\$	7,959 1,530	\$	6,828 3,067	\$	12,197 2,245
Free Cash Flow per share, diluted	\$	6,429 0.49	\$	3,761 0.30	\$	9,952 0.77
Free Cash Flow Conversion	·	206%	-	148%	•	339%



Non-GAAP Reconciliations

LIFEVANTAGE

Adjusted Net Income

(Unaudited, in thousands, except per share data)	Fiscal Y	ear ended Ju	Three Months end June 30,		
	2022	2023	2024	2023	2024
GAAP net income	\$3,120	\$2,540	\$2,937	\$1,966	\$1,305
Adjustments:					
Executive team recruiting and transition expenses	31		198		198
Key management severence expenses	531	607	220	358	120
Class-action lawsuit expenses, net of recoveries	(456)	(139)			
Nonrecurring proxy contest related expenses, net of credits			5,043		(118)
Accelerated depreciation related to change in lease term	_	116	_		
Lease abandonment		227		10	
Impairment of investment	2,205				
Other nonrecurring expenses			308		133
Tax impact of adjustments	(128)	(296)	(1,092)	(179)	159
Total adjustments, net of tax	2,183	515	4,677	189	492
Non-GAAP Net income:	5,303	3,055	7,614	2,155	1,797
Diluted earnings per share, as reported	0.24	0.20	0.23	0.15	0.10
Total adjustments, net of tax	0.17	0.04	0.36	0.01	0.04
Diluted earnings per share, as adjusted*	0.41	0.24	0.59	0.17	0.14



^{*}May not add due to rounding.

Non-GAAP Reconciliations

LIFEVANTAGE

EBITDA and Adjusted **EBITDA**

(Unaudited, in thousands)	Fiscal Y	ear ended Ju	Three Months ended June 30,		
	2022	2023	2024	2023	2024
GAAP net income	\$3,120	\$2,540	\$2,937	\$1,966	\$1,305
Interest (income) expense	10	(198)	(430)	(107)	(78)
Provision for income taxes	1,571	1,459	1,413	590	1,406
Depreciation and amortization	3,261	3,579	3,581	901	805
Non-GAAP EBITDA:	7,962	7,380	7,501	3,350	3,438
Adjustments:					
Stock compensation expense	1,768	3,188	3,280	946	757
Other expense, net	669	458	412	154	277
Impairment of investment	2,205				_
Other adjustments	228	695	5,769	368	333
Total adjustments	4,870	4,341	9,461	1,468	1,367
Non-GAAP Adjusted EBITDA:	12,832	11,721	16,962	4,818	4,805



Thank you

