LifeVantage<sub>®</sub>

## Investor Presentation

May 5, 2023

We offer people around the world a better path to wellness and a healthy, vibrant life.



## Forward Looking Statements

### SAFE HARBOR STATEMENT

This presentation contains forward-looking statements made pursuant to the safe harbor provisions of the Private Securities Litigation Reform Act of 1995. Words and expressions reflecting optimism, satisfaction or disappointment with current prospects, as well as words such as "believe," "hopes," "intends," "expects," "projects," "plans," "look forward to," "anticipates" and variations thereof, identify forward-looking statements, but their absence does not mean that a statement is not forward-looking. These forward-looking statements are not guarantees of performance and actual results could differ materially from those contained in such statements. These forward-looking statements are based on our current expectations and beliefs concerning future events affecting us and involve known and unknown risks and uncertainties that may cause our actual results or outcomes to be materially different from those anticipated and discussed herein. These risks and uncertainties are discussed in greater detail in our Annual Report on Form 10-K and Quarterly Report on Form 10-Q under the caption "Risk Factors" and in other documents filed by us from time to time with the Securities and Exchange Commission. We caution you not to place undue reliance on the forward-looking statements contained in this presentation. All forward-looking statements are based on information currently available to us as of today, and we undertake no obligation to revise or update these forward-looking statements to reflect events or circumstances after the date of this document, except as required by law.

### HEALTH CLAIMS DISCLAIMER

Statements made in this presentation and appendices have not been evaluated by the Food and Drug Administration. LifeVantage products are not intended to treat, cure, prevent or mitigate any disease. The statements in this presentation are for investors' educational purposes only.



## LifeVantage Fact Sheet

NASDAQ Ticker	LFVN
Shares outstanding <sup>1</sup>	12.8 million
Market Capitalization <sup>1</sup>	\$47.6 million
Average Daily Volume <sup>1</sup>	14,981
Cash at March 31, 2023	\$19.5 million
Debt at March 31, 2023	Debt free

Share price <sup>1</sup>	\$3.72
Float <sup>1</sup>	11.4 million
Enterprise Value <sup>1</sup>	\$28.1 million
Fiscal 2022 Revenue	\$206.4 million
Fiscal 2022 Adjusted EBITDA <sup>2</sup>	\$12.8 million
Fiscal 2022 Adjusted EPS <sup>2</sup>	\$0.41



<sup>(1)</sup> As of May 5, 2023.

<sup>(2)</sup> A reconciliation of non-GAAP measures is included in the appendix to this presentation. Fiscal year ends June 30.

## LifeVantage Activating Wellness

### COMPANY AT-A-GLANCE

We inspire the remarkable through wellness products and entrepreneurial programs that help people feel better and fuel their purpose.

- We are world leaders in using nutrigenomics to activate a healthy body, mind, and mood with science-backed products that include unique combinations of naturally occurring compounds.
- We activate financial, social, and community wellness by using a direct selling model to offer our premium-quality supplements, energy, and skin-care products through a connected network of independent Consultants around the globe.





INVESTOR PRESENTATION



### Our Unique Products Attract Wellness Enthusiasts

Our products are nutrigenomically active, proven to work, provide demonstrable benefits, and are delightful to use every day. Each Activation Path features products that empower a consumer's body to work at its best, so they can look and feel vibrantly healthy at any age.

**OPTIMIZE HEALTH** 

**ACHIEVE MORE** 

LOOK RADIANT



## Activation

**Optimize Health** 

**Achieve More** 

Look Radiant







## Feel Better, Age Well

### KEY ACTIVATORS

- Protandim<sup>®</sup> Nrf2 Synergizer<sup>™</sup>
- Protandim<sup>®</sup> NRF1 Synergizer<sup>™</sup>
- Protandim<sup>®</sup> NAD Synergizer<sup>™</sup>

### SUPPORTING PRODUCTS

- LifeVantage® Rise AM
- LifeVantage® Reset PM
- LifeVantage® D3+
- LifeVantage® Omega+
- LifeVantage® Probio
- PhysIQ<sup>™</sup> Prebiotic
- LifeVantage® Daily Wellness
- LifeVantage® Petandim



## Maximize the Day's Potential

### KEY ACTIVATORS

- LifeVantage® AXIO® Regular
- LifeVantage® AXIO® Decaf
- PhysIQ<sup>™</sup> Fat Burn

### SUPPORTING PRODUCTS

- PhysIQ<sup>™</sup> Whey Protein
- LifeVantage<sup>®</sup> IC Bright<sup>™</sup>
- TrueScience® Soothing Balm
- TrueScience® Body Rub



### Live with True Confidence

### KEY ACTIVATORS

TrueScience® Liquid Collagen

### SUPPORTING PRODUCTS

- TrueScience® Facial Cleanser
- TrueScience® Perfecting Lotion
- TrueScience® Eye Serum
- TrueScience® Anti-Aging Cream
- TrueScience® Beauty Serum

### SUPPORTING PRODUCTS

- TrueScience® Invigorating Shampoo
- TrueScience® Nourishing Conditioner
- TrueScience<sup>®</sup> Scalp Serum
- TrueScience® Body Lotion
- TrueScience® Body Wash
- TrueScience® Body Butter
- TrueScience® Deodorant
- TrueScience® Hand Cream



## Building on a History of Activation

PROTANDIM® NRF2 SYNERGIZER®

### **PATENTED**

Several U.S. and international patents, including "Compositions And Methods For Alleviating Inflammation In A Mammal"

### **SCIENCE BACKED**

Studies conducted at the following institutions:

- Ohio State University
- Louisiana State University
- University of Colorado Denver
- Virginia Commonwealth University
- Colorado State University
- Texas Tech University
- Auburn University

### PEER-REVIEWED PUBLISHED RESEARCH

- Free Radical Biology& Medicine
- Enzyme Research
- Circulation
- American Journal
   of Physiology—Lung
   Cellular and Molecular
   Physiology



## Patented Innovations Support Healthy Aging – Inside, and Out

Patent-pending Protandim<sup>®</sup> Tri-Synergizer<sup>™</sup> addresses prominent theories of aging by activating 3 key natural age-defying processes with Nrf2 Synergizer<sup>®</sup>, NRF1 Synergizer<sup>™</sup>, NAD Synergizer<sup>™</sup>.



Patented Nrf2 Synergizer® ingredients in TrueScience® products activate antioxidant defenses against environmental aggressors for visibly healthier and younger-looking skin.





# Market-Driven Products Made for Social Selling

Introduced in June 2022, TrueScience® Liquid Collagen taps into one of the fastest growing consumer product markets, and the proprietary blend activates, replenishes, and maintains collagen density in as little as 4 weeks. Customers and Consultants are sharing the fast-acting, visible results on social media, rapidly driving demand and increasing revenue to approximately \$3M a month.



## Subscriptions for Health Solutions

We offer a wide-range of unique, science-based product solutions & stacks to help our consumers activate wellness:

- Anti-Aging
- General Wellness
- Targeted Concerns
- Energy
- Weight Management
- Skin & Personal Care

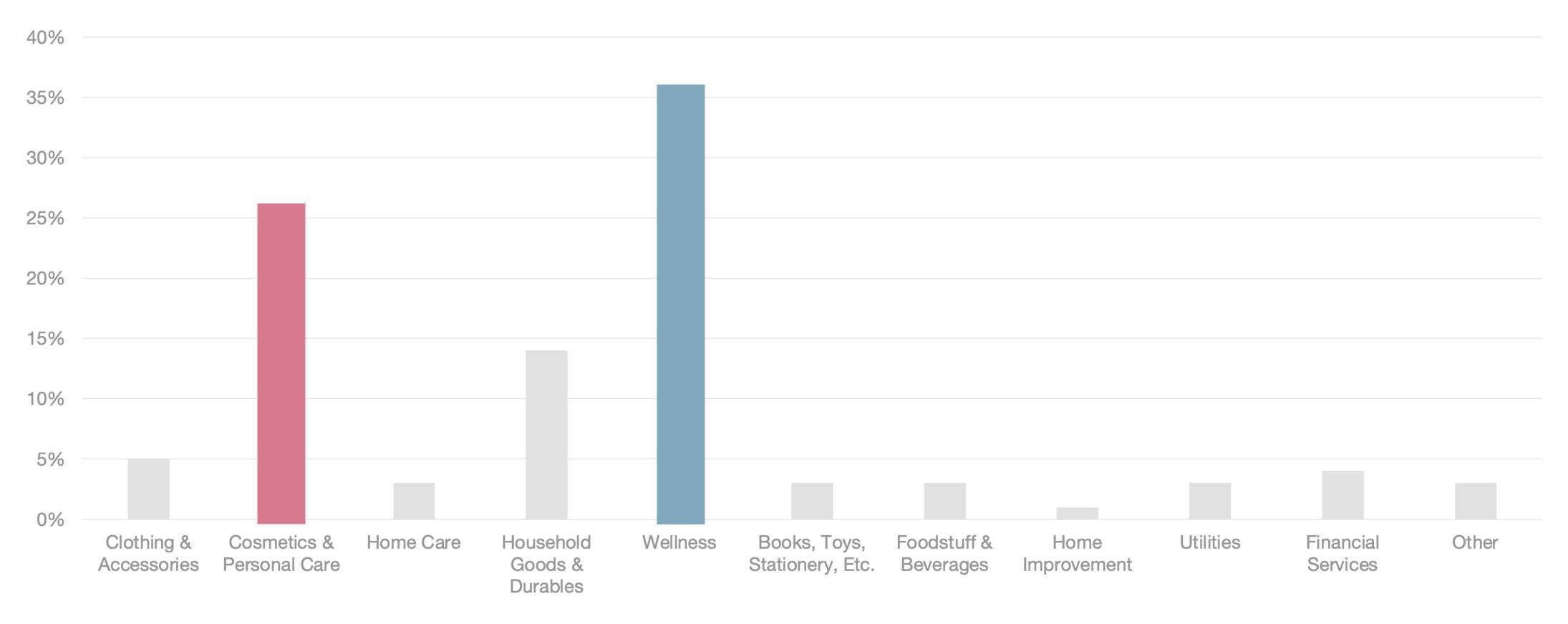
Product subscriptions deliver stable, recurring orders, accounting for 70% of monthly revenue.



## We Address Key Categories

LIFEVANTAGE PRODUCTS ADDRESS THE TWO LARGEST CATEGORIES OF DIRECT SELLING GLOBALLY





https://wfdsa.org/global-statistics/ See the Sales by Product Category Report or here: https://wfdsa.org/wp-content/uploads/2022/06/Fact-Sheet-2021-A.pdf





### Modernized Compensation Plan Attracts Independent Business Owners

Our new Evolve Compensation Plan helps Consultants activate financial wellness and evolve possibilities in their lives. They can choose to earn supplemental income solely through Customer sales or also by building a team of Consultants. And their Consultant Path clearly progresses through 3 stages: Share, Build & Grow, and Lead. A LifeVantage business is flexible, allows people to make a positive difference in the lives of others by sharing products they love, and creates opportunities for growth—personally and professionally.



INVESTOR PRESENTATION 15

## Active Consultant Base

BUILD LOCALLY, EXPAND GLOBALLY

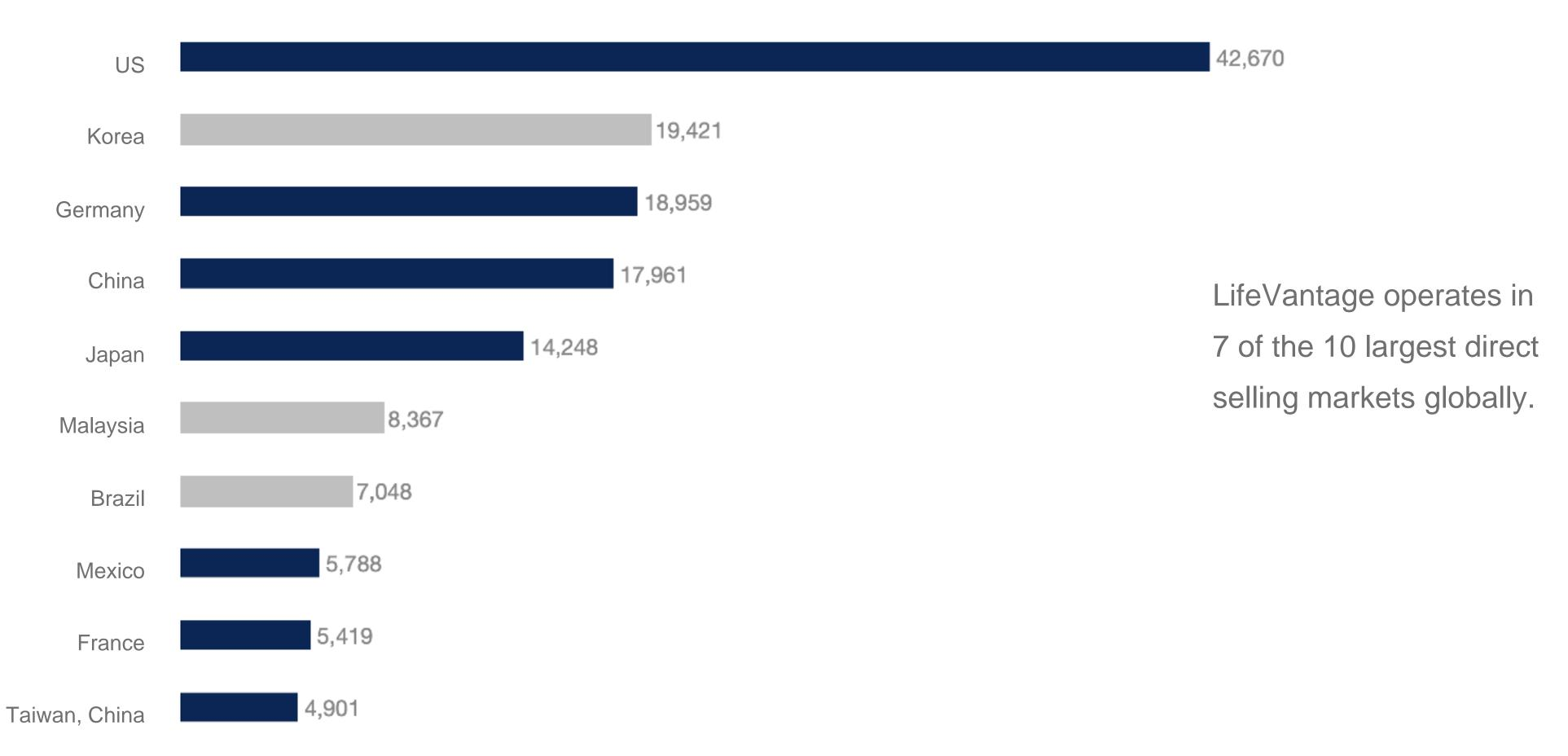
Approximately 60,000 independent Consultants are sharing LifeVantage every month.

LifeVantage currently operates in 21 countries.



## Addressing Global Markets

TOP 10 DIRECT SELLING MARKETS GLOBALLY

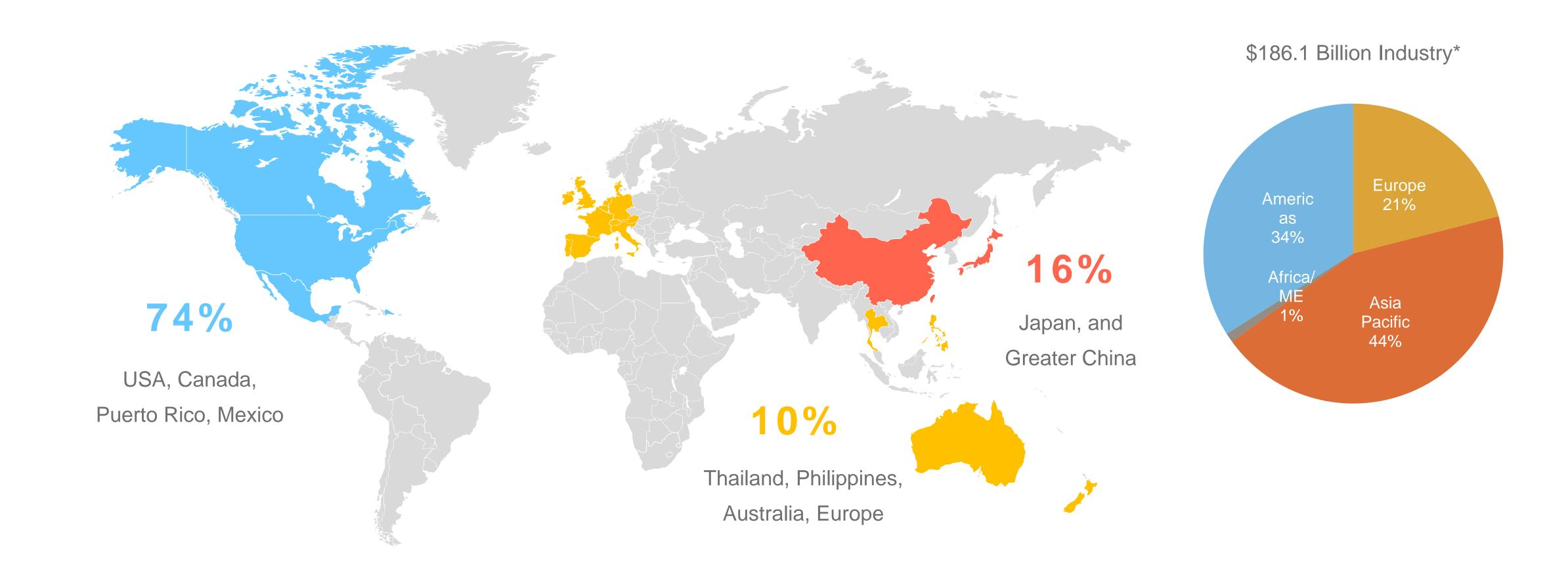


Source: World Federation of Direct Selling Associations 2021 Data <a href="https://wfdsa.org/global-statistics/">https://wfdsa.org/global-statistics/</a> <a href="https://wfdsa.org/wp-content/uploads/2022/06/Fact-Sheet-2021-A.pdf">https://wfdsa.org/global-statistics/</a> <a href="https://wfdsa.org/wp-content/uploads/2022/06/Fact-Sheet-2021-A.pdf">https://wfdsa.org/global-statistics/</a> <a href="https://wfdsa.org/wp-content/uploads/2022/06/Fact-Sheet-2021-A.pdf">https://wfdsa.org/wp-content/uploads/2022/06/Fact-Sheet-2021-A.pdf</a>



## Activation Around the Globe

LIFEVANTAGE PERCENTAGE OF SALES BY AREA



Note: Company revenue as of the quarter ended 3/31/2023 \*Source: World Federation of Direct Selling Associations 2021 Data



## A Growing Industry

DIRECT SELLING TRENDS

\$ 5.2% **7.3** million

### **DIRECT SELLERS**

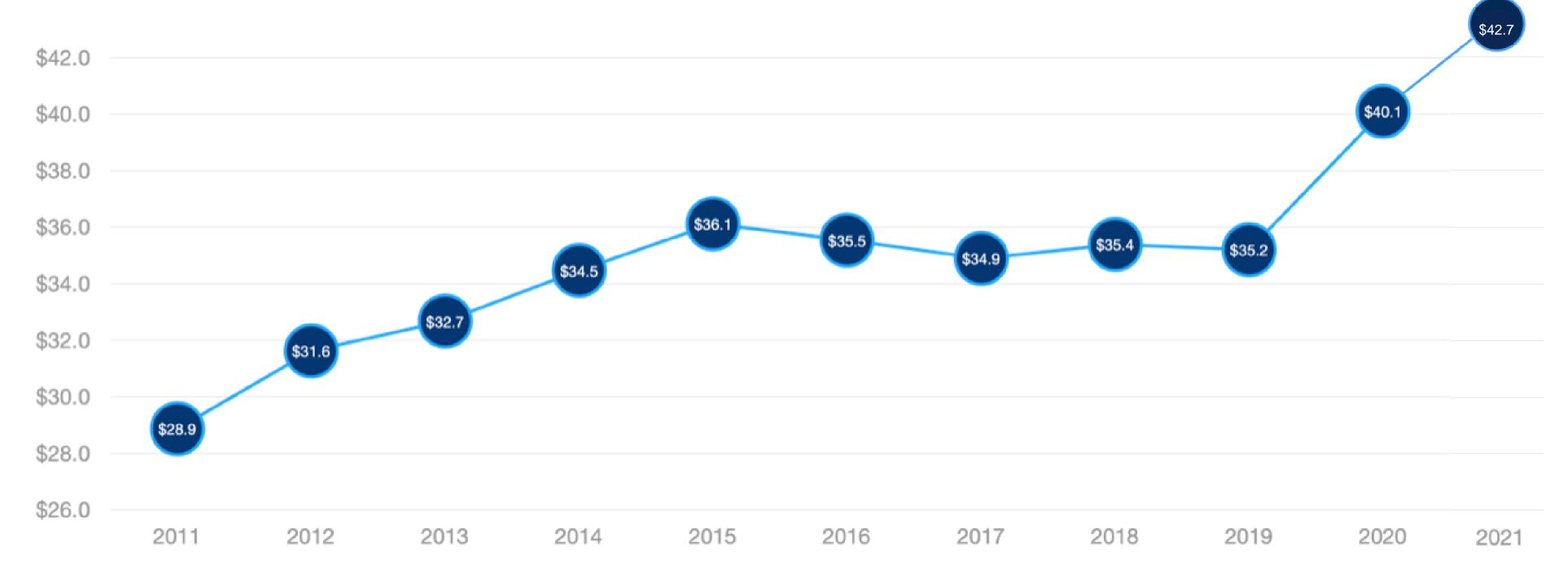
7.3 million direct sellers (a 5.2% decrease over 2020) built a business full-time (30 or more hours/week) or part-time (fewer than 30 hours/week). These people sell products/services to consumers and may sponsor people to join their team.



### CUSTOMERS

More than 44.6 million customers.

This total figure represents a 7.2% increase over 2020. (And this figure excludes those who have not signed an agreement with a direct selling company).



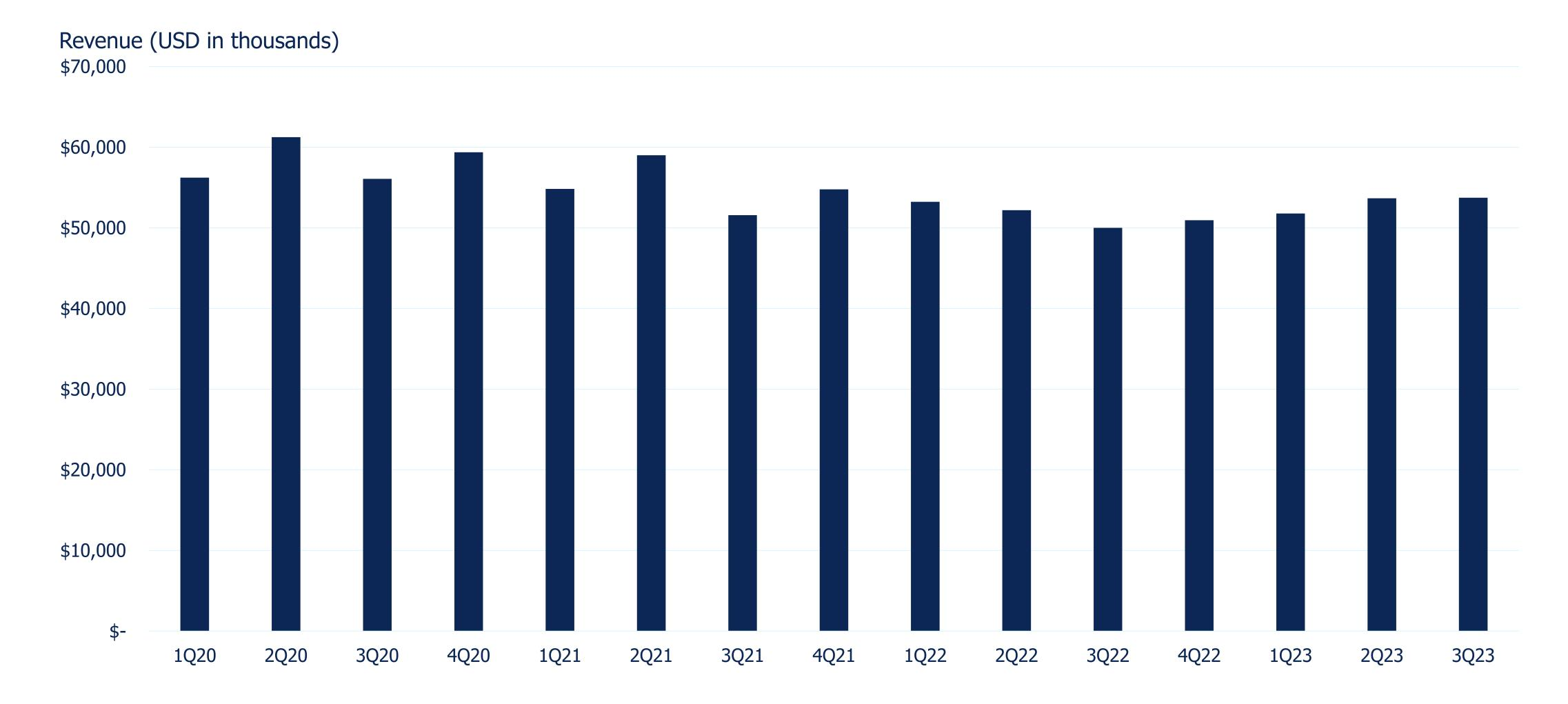
https://www.dsa.org/docs/default-source/industry-fact-sheets/dsa-2021g-ofactsheetv3.pdf?sfvrsn=51c6d6a5\_3%27





## Sales History

LONG-TERM PANDEMIC CHALLENGES STALLED GROWTH REVENUE HAS STABILIZED & SHOWS SIGNS OF RECOVERY



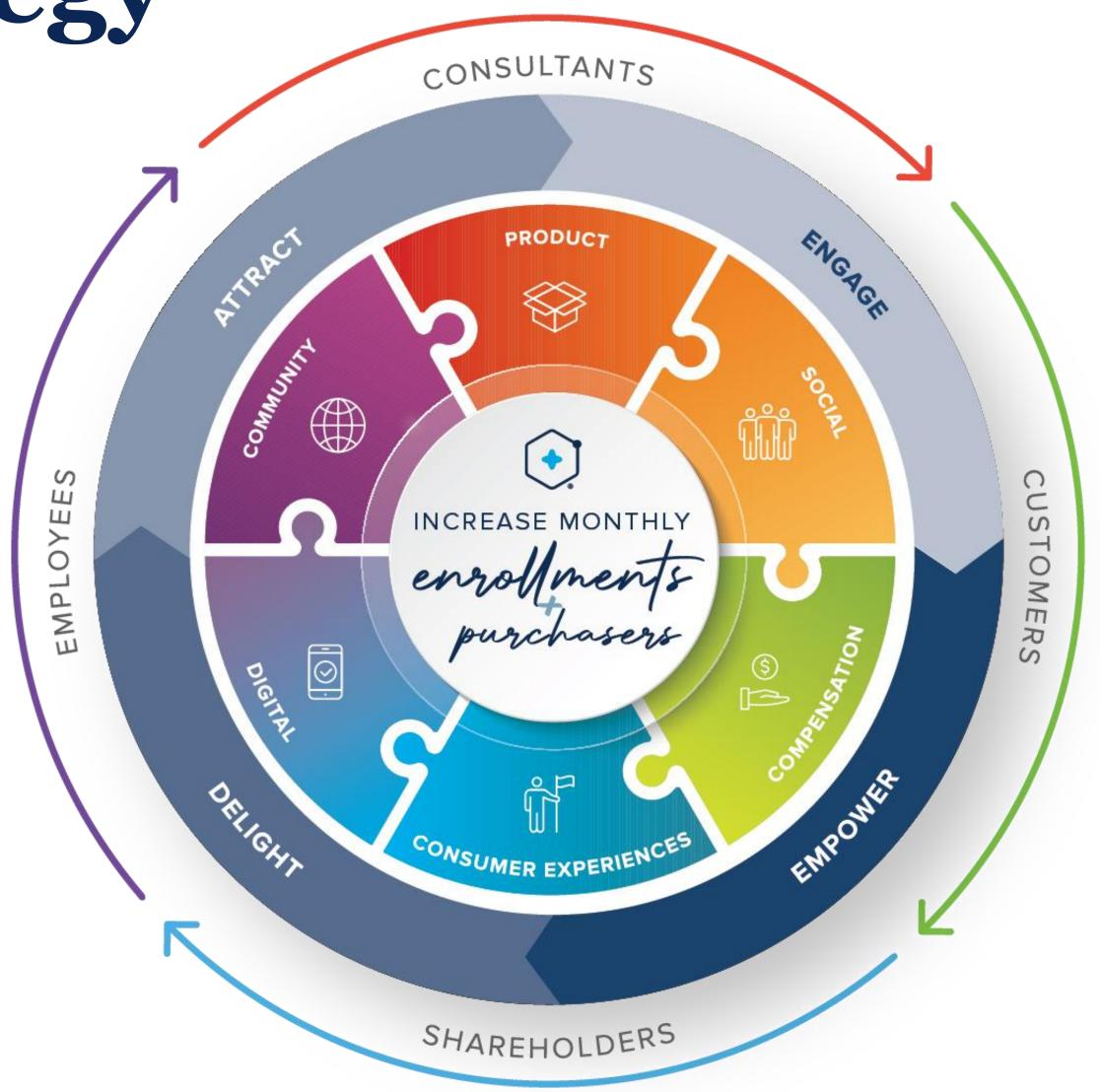
LV360 Growth Strategy

DRIVING FUTURE MOMENTUM WITH ENHANCEMENTS
TO EVERY ASPECT OF OUR BUSINESS

We are laser-focused on increasing active monthly purchasers, enrolling new business builders and Customers, and retaining them longer. The key is ensuring every piece of our business fits together to create an excellent experience for everyone.

### GUIDING VALUES

- Attract through wellness innovation
- Engage through connections and trust
- Empower each other to achieve the remarkable
- Delight with every experience



### #1 Product

Attract and retain new consumers with modern branding and exciting products that fit current industry trends, meet a true health need, and are socially shareable.

### **HIGHLIGHTS**

- TrueScience® Liquid Collagen activates, replenishes, and maintains collagen to deliver visible results that drive demand on social media, capitalizing on one of the fastest growing supplement categories.
- LifeVantage® Rise AM™ & Reset PM™ feature unique Timewise Nutrient Delivery™ to supply the right nutrients, in the right amounts, at the right time, capturing market share of the largest supplement category globally multivitamins.
- LifeVantage® D3+ is designed to address one of the largest nutrient insufficiencies and gain market share from the second largest supplement category, globally.
- Refreshed look and feel to attract new consumers











### #2 Social

Inspire a growing, engaged social community that encourages wellness enthusiasts to continuously feel better, fuel their purpose, and celebrate what it means to live activated.

LifeVantage shares performance-driven digital content that creates conversations and attracts and delights consumers with the right message at the right time.

### HIGHLIGHTS

- Attracted new customers with targeted ads
- Connected community to a greater purpose through True Confidence Collective
- Educated about health topics and our products with Activate Thursdays Facebook Live events

## TrueConfidence Olective

CHALLENGE WEEK 1

Personal Challenge:

Get 10 people (strangers and friends) to smile this week by greeting or acknowledging them



## #3 Compensation

Modernized Evolve Compensation Plan helps new Consultants earn faster, rewards them for any way they want to work, and gives them the flexibility to earn only on sales to Customers or also through building a team of Consultants.

### **HIGHLIGHTS**

- Fully redesigned Evolve Compensation Plan and product pricing structure supports profitability for the Company and the Consultants
- Evolve drives the right business-building behaviors at each stage of the Consultant Path, progressing through Share, Build & Grow, then Lead to create long-term product sales and leadership development
- Rewards Circle loyalty program supports Consultants' ability to retain Customers longer
- Business incentives, including MVP builder and Run to Pro 4, create excitement and engagement





## #4 Consumer Experience

Build trust, create positive experiences, and provide compelling motivators for placing repeat orders.

### **HIGHLIGHTS**

- Created LifeVantage® Rewards Circle loyalty program in which Customers can earn credits to use for future orders when they order products on Subscription and also receive gifts for meeting spending thresholds
- Offered tailored promotions to active Subscribers
- Started an automated welcome series of emails for Customers to encourage repeat orders through education and special offers for additional purchases

REWARDS circle

SUBSCRIBE. SAVE. GET REWARDS.





Customers with an active Subscription



- 1 Subscribe to your favorite products.
- Earn a \$10 Reward Credit every time your Subscription spend adds up to \$200 (total from single or multiple orders).
- Become an Insider and earn DOUBLE the Reward Credits every time your Subscription spend reaches \$200 (total from single or multiple orders).



INSIDER STATUS is unlocked with your 5th Reward Credit when you reach \$1000 Subscription spend (total from multiple orders).

### **Additional Rewards Circl**

### 10% OFF RETAIL

**Save 10%** on one-time items added to a Subscription.

### **EXCLUSIVE OFFERS**

Product discounts and promotions exclusively for Rewards Circle Members and Insiders.

### REPEAT REWARD

FREE full-sized product in your second consecutive Subscription order of \$100 or more.

### ANNIVER

FREE full-sized Subscription wh anniversary mo





- Log in to your credits in your
- Redeem up to on any order o
- Reward Credit so act fast!



## #5 Digital

Create a connected, digital-first culture to enhance customer relationships and support the Consultant experience.

### HIGHLIGHTS

- Improved website experience and Shop by Solution functionality
- Streamlined subscription and order management
- Enhanced global LifeVantage App to help Consultants build their business with shareable coupons and sample tracking

How will you support your health?



Antioxidants
General Wellness
Immune Health
Digestion Health
Skin Care
Hair Care



## #6 One LifeVantage Community

Grow the community of those positively impacted by LifeVantage through entering new markets and leaving a legacy of a better world for all.

### **HIGHLIGHTS**

- Opened Philippines market in 2022,
   quickly grew to one of the largest markets.
- Focused on benchmarking and creating future goals for environmental, social, and governance priorities
- Support LifeVantage Legacy through service hours and by providing donations to those in need



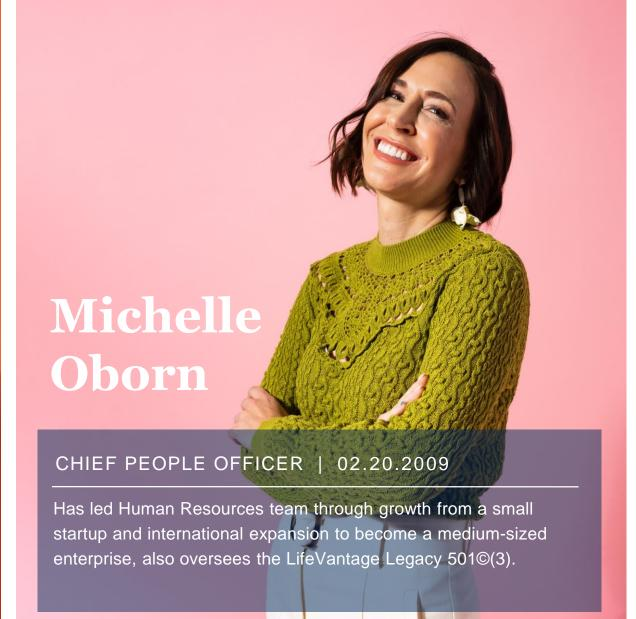


## Management Team



















## Board of Directors















## Business Model

LIFEVANTAGE

(as % of revenue)	FY 2019	FY 2020	FY 2021	FY 2022	Long-term Target
Gross Margin	83.2%	83.7%	82.7%	81.5%	82.0%
Commissions and Incentives	48.1%	47.9%	47.0%	47.1%	45.0%
SG&A*	30.3%	28.6%	26.9%	30.7%	28.0%
Operating Margin*	4.8%	7.2%	8.7%	3.7%	9.0%
Adjusted EBITDA Margin*	8.1%	10.3%	11.3%	6.2%	12.0%



<sup>\*</sup>A reconciliation of non-GAAP items, including Adjusted EBITDA, Adjusted Net Income and Adjusted Earnings per Diluted Share, is included in the appendix of this presentation.

## Summary

### LIFEVANTAGE

- Well-positioned with on-trend, scientific products in a growing, global sales channel
- Continuous focus on product innovation, international market expansion, and positive experiences
- Subscription-based business model with strong cash flow and high incremental margins
- Four Activation Paths—3 paths offering health solutions plus
  1 Consultant path—allows us to grow our Active Monthly
  Purchasers by meeting them where they are and serving
  them both equally as a company focused on the needs of
  Consultants AND Customers



## Appendix



## Recent Operating Results Comparison

### LIFEVANTAGE

### CONDENSED CONSOLIDATED STATEMENTS OF OPERATIONS

(Unaudited)	Most Recent Quarter		Most Recent Quarter Prior Ye		Year over Year Change	Previous Sequential Quarter Q2 of Fiscal 2023		Sequential Change
(In thousands, except per share data)	Q3 of	Q3 of Fiscal 2023		Q3 of Fiscal 2022				%
Revenue, net	\$	53,741	\$	50,004	7.5%	\$	53,662	0.1%
Cost of sales		10,618		9,657			11,758	
Gross profit		43,123		40,347	6.9%		41,904	2.9%
Commissions and incentives		23,816		23,206			23,556	
Selling, general and administrative		17,708		15,316			19,580	
Total operating expenses		41,524		38,522			43,136	
Operating income (loss)		1,599		1,825	(12.4%)		(1,232)	(229.8%)
Interest income (expense)		59		(5)			(3)	
Other income (expense), net		7		(69)			160	
Total other income (expense)		66		(74)			157	
Income (loss) before income taxes		1,665		1,751			(1,075)	
Income tax benefit (expense)		(643)		(610)			17	
Net income (loss)		1,022		1,141	(10.4%)		(1,058)	(196.6%)
EPS (Net income (loss) per share, basic)	\$	0.08	\$	0.09	(6.3%)	\$	(0.08)	(196.0%)
EPS (Net income (loss) per share, diluted)	\$	0.08	\$	0.09	(7.0%)	\$	(0.08)	(194.9%)
Weighted-average shares outstanding:								
Weighted average shares, basic		12,615		13,195			12,543	
Weighted average shares, diluted		12,770		13,257			12,543	
Non-GAAP Items				0.400	(0,00/)			044.504
Adjusted EBITDA*		3,291		3,400	(3.2%)		794	314.5%
Adjusted Net income (loss)*		1,026		1,645	(37.6%)		(823)	(224.7%)
Adjusted EPS (Net income (loss) per share, diluted)*	\$	0.08	\$	0.12	(35.3%)	\$	(0.07)	(214.8%)



<sup>\*</sup>A reconciliation of non-GAAP items, including Adjusted EBITDA, Adjusted Net Income and Adjusted Earnings per Diluted Share, is included in the appendix of this presentation.

## Historical Income Statements

### LIFEVANTAGE

### CONDENSED CONSOLIDATED STATEMENTS OF OPERATIONS

(Unaudited)

Fiscal Year ended June 30,

Nine Months ended March 31,

(In thousands, except per share data)	 2020	 2021		2022	2022		2023	
Revenue, net	\$ 232,915	\$ 220,181	\$	206,360	\$ 155,418	\$	159,177	
Cost of sales	 37,964	 38,187		38,097	 28,765		32,318	
Gross profit	194,951	 181,994		168,263	126,653		126,859	
Commissions and incentives	111,571	103,541		97,263	72,760		71,185	
Selling, general and administrative	 67,914	 60,838		63,425	 47,813		54,018	
Total operating expenses	179,485	164,379		160,688	120,573		125,203	
Operating income	15,466	17,615		7,575	6,080		1,656	
Interest income (expense)	(120)	(17)		(10)	(10)		91	
Other expense, net	(685)	(366)		(669)	(385)		(304)	
Impairment of investment	 <u> </u>	 <u> </u>		(2,205)	 <u> </u>		<u> </u>	
Total other expense, net	(805)	(383)		(2,884)	 (395)		(213)	
Income before income taxes	14,661	17,232		4,691	5,685		1,443	
Income tax expense	 (3,112)	 (4,338)		(1,571)	 (1,149)	-	(869)	
Net income	 11,549	 12,894		3,120	 4,536		574	
EPS (Net income per share, basic)	\$ 0.82	\$ 0.92	\$	0.24	\$ 0.34	\$	0.05	
EPS (Net income per share, diluted)	\$ 0.79	\$ 0.90	\$	0.24	\$ 0.34	\$	0.05	
Weighted-average shares outstanding:								
Weighted average shares, basic	14,105	14,070		12,886	13,261		12,538	
Weighted average shares, diluted	14,599	14,268		13,069	13,312		12,555	
Non-GAAP Items								
Adjusted EBITDA*	23,968	24,847		12,832	11,106		6,904	
Adjusted Net income*	12,488	14,292		5,303	5,397		901	
Adjusted EPS (Net income per share, diluted)*	\$ 0.86	\$ 1.00	\$	0.41	\$ 0.41	\$	0.07	

<sup>\*</sup>A reconciliation of non-GAAP items, including Adjusted EBITDA, Adjusted Net Income and Adjusted Earnings per Diluted Share, is included in the appendix of this presentation.



### Historical Balance Sheet and Cash Flows

### LIFEVANTAGE

### SUMMARIZED BALANCE SHEET AND CASH FLOW METRICS

As of June 30,					As of March 31,					
(Unaudited, in thousands, except per share data)		2020		2021		2022		2022		2023
Cash and Cash Equivalents	\$	22,138	\$	23,174	\$	20,190	\$	17,796	\$	19,529
Current Portion of Long-term Debt, net		-		-		-		-		-
Net Cash (Cash and equivalents less total Debt) Net Cash per share, diluted	\$	22,138 1.52	\$	23,174 1.62	\$	20,190 1.54	\$	17,796 1.34	\$	19,529 1.56
Total Assets Total Stockholders' Equity  Book Value per share, diluted	\$	58,877 33,254 <b>2.28</b>	\$	78,732 36,807 <b>2.58</b>	\$	70,706 31,516 <b>2.41</b>	¢	72,215 34,031 <b>2.56</b>	\$	67,082 33,442 <b>2.66</b>
Book value per share, unuteu	Fiscal Year ended June 30,						Ψ	Nine Mon	•	
(Unaudited, in thousands, except per share data)		2020		2021	2022		2022		2023	
Net Cash Provided by Operating Activities Capital Expenditures	\$	18,326 2,681	\$	16,273 3,741	\$	7,959 1,530	\$	5,179 1,264	\$	3,065 2,554
Free Cash Flow per share, diluted	\$	15,645 <b>1.07</b>	\$	12,532 <b>0.88</b>	\$	6,429 <b>0.49</b>	\$	3,915 <b>0.29</b>	\$	511 <b>0.04</b>



## Non-GAAP Reconciliations

### LIFEVANTAGE

### **Adjusted Net Income**

(Unaudited, in thousands, except per share data)	Fiscal Year ended June 30,			Three Mont March		Nine Months ended March 31,		
	2020	2021	2022	2022	2023	2022	2023	
GAAP net income	\$11,549	\$12,894	\$3,120	\$1,141	\$1,022	\$4,536	\$574	
Adjustments:								
Executive team recruiting and transition expenses		534	31			31		
Class-action lawsuit expenses, net of recoveries	703	(144)	(456)	590	(145)	539	(141)	
Executive team litigation and severance expenses, net		269	531	63	147	529	147	
Other nonrecurring legal and accounting expenses	103		_		_			
Accelerated depreciation related to change in lease term	456	101	_		_		116	
Lease abandonment		830	_		4		322	
Impairment of investment			2,205		_			
Tax impact of adjustments	(323)	(192)	(128)	(149)	(2)	(238)	(117)	
Total adjustments, net of tax	939	1,398	2,183	504	4	861	327	
Non-GAAP Net income:	12,488	14,292	5,303	1,645	1,026	5,397	901	
Diluted earnings per share, as reported	0.79	0.90	0.24	0.09	0.08	0.34	0.05	
Total adjustments, net of tax	0.06	0.10	0.17	0.04	0.00	0.06	0.03	
Diluted earnings per share, as adjusted*	0.86	1.00	0.41	0.12	0.08	0.41	0.07	



## Non-GAAP Reconciliations

### LIFEVANTAGE

### **EBITDA** and Adjusted **EBITDA**

(Unaudited, in thousands) Fiscal Year ended June 30,				Three Mont March		Nine Months ended March 31,		
	2020	2021	2022	2022	2023	2022	2023	
GAAP Net income	\$11,549	\$12,894	\$3,120	\$1,141	\$1,022	\$4,536	\$574	
Interest (income) expense	120	17	10	5	(59)	10	(91)	
Provision for income taxes	3,112	4,338	1,571	610	643	1,149	869	
Depreciation and amortization	2,777	3,460	3,261	838	869	2,443	2,678	
Non-GAAP EBITDA:	17,558	20,709	7,962	2,594	2,475	8,138	4,030	
Adjustments:								
Stock compensation expense	4,919	2,036	1,768	(38)	817	1,362	2,242	
Other (income) expense, net	685	366	669	69	(7)	385	304	
Impairment of investment		_	2,205				_	
Other adjustments	806	1,736	228	775	6	1,221	328	
Total adjustments	6,410	4,138	4,870	806	816	2,968	2,874	
Non-GAAP Adjusted EBITDA:	23,968	24,847	12,832	3,400	3,291	11,106	6,904	

## Thank You

